
# Annual Report 2020-2021





### **Cover photos**

Тор:

### **Environmentalist Stella Bowles and family**

visiting the new Divert NS Ocean Action Zone at the Discovery Centre

Bottom left:

Subway Bottle Exchange, 2020 Large

Enviro-Depot<sup>™</sup> of the Year recipient

Bottom centre:

**G-Man Waste Removal**, celebrating 21

past Mobius Award Champions

Bottom right:

Thrift store items diverted from landfill,

DirectioNS Council member agency, Virtual Summit

# Divert NS Turns 25

On April 1, 2021 we quietly recognized our 25th anniversary. On April 1, 1996, Divert NS and the seven municipal solid waste regions were established. To help celebrate, we created a 25th anniversary logo to share throughout the 2021-2022 year. We shared the logo with regions and Nova Scotia Environment and Climate Change, with the hope that they too will use the logo in their communications. We can all take pride in Nova Scotia's culture of recycling and refusing to waste.



# CEO Message

In a year defined by the constant upheaval of COVID-19, Divert NS and its partners pushed through strong headwinds — and turned adversity into opportunity and innovation. We didn't let the pandemic overcome us. We found the resilience to keep operating, find solutions and move forward. In characteristic East Coast fashion, we rose to the challenge.

And the challenges were many. Keeping our Enviro-Depots open and financially viable. Ensuring our office and warehouse employees remained safe and healthy. Delivering our education and communication programs in new ways. Providing funding and support for waste diversion partners in a time of financial uncertainty. It was definitely not business as usual.

Despite the obstacles the pandemic threw in our path, Divert NS' financial and operational performance remained steadfast in 2020-21, with total revenues of over \$ 61 million. Our beverage container recycling system generated \$49.7 million in revenues. The used tire management program diverted 1.4 million tires from landfills. This year, our funding programs supported important waste diversion efforts, including a new sorting line for plastics recycler Novapet, as well as research on ghost gear that will be used to design and build a future stewardship program for end-of-life fishing gear.

This year we continued to be instrumental in creating a culture of recycling and refusing to waste province-wide a culture that continues to grow. We're proud of this year's accomplishments, including: the launch of the Divert NS Ocean Action Zone in partnership with the Discovery Centre; funding 11 Clean Foundation summer internships; and our first virtual summit in partnership with the DirectioNS Council that led to a new funding program to support diversion efforts with their member agencies in fiscal 2022.

Our new Strategic Plan informed our thinking and actions this year. We began to focus on ways to make our operations carbon neutral — such as investigating solar panels and electric forklifts in our warehouse. We're also shifting our delivery of education programs, communications, data management and procurement squarely into the digital realm. And Divert NS continues to expand its reputation as a leader in solid waste issues, especially in the areas of food waste and single-use plastics.

# **CEO Message**



We also took a step forward to increase diversity of our organization, to better reflect the diverse communities of Nova Scotians that we serve. We engaged a consultant to conduct a review of our diversity policies and benchmark the organization. They have identified recommendations that we will be implementing to move us toward a more diverse and inclusive organization.

In what was undoubtedly a difficult year, there was a lot to feel good about. I believe Divert NS listened to our stakeholders and responded to their needs. As an organization we showed that we can be resilient and innovative in tough times. Together with our partners, we truly rose to the challenge. As Divert NS enters 25 years of operation, I know we will continue to rise to the challenges and successes ahead.

I am grateful for our Divert NS employees whose hard work, passion and bright ideas enable our mission and waste diversion goals. I'd also like to thank our board of directors for their continued insight, guidance and governance.

On behalf of the board of directors and the employees of Divert NS, I am pleased to present this annual report for the fiscal year ended March 31, 2021.

Jeff Mac Call

Jeff MacCallum CEO. Divert NS

# **About Divert NS**

For 25 years, Divert NS has helped drive the culture of recycling in Nova Scotia. We operate two recycling programs – for beverage containers and used tires — and work in partnership with business, like-minded environmental organizations, government and academia to foster stewardship, fund innovation, educate Nova Scotians, and support municipal waste programs provincewide. Divert NS is always seeking opportunities to improve our province's environment and economy. We believe Nova Scotians are ready to take on the challenge of changing our culture from one that recycles to one that refuses to waste.

# New Divert NS Equity and Diversity Policy



Divert NS is dedicated to the commitment of equity and strives to create an organization that is reflective of the diversity of Nova Scotians. We value the benefit that diversity can bring to our organization. In 2019, we adopted a new Equity and Diversity Policy. In fiscal 2021, we engaged a consultant to review our policy, processes and current practices in relation to encouraging diversity in the organization, and they provided a number of recommendations to move us toward a more diverse and inclusive organization. The recommendations will be reviewed and implemented throughout fiscal 2022.

### **Our Mandates**

- Develop and implement industry stewardship programs
- Fund municipal or regional diversion programs
- Develop and operate a deposit-refund system for beverage containers
- Develop education and awareness of source reduction, reuse, recycling and composting
- Promote the development of value-added manufacturing in the province

### **Our Mission**

To work with Nova Scotians to improve our environment, economy and quality of life by reducing, re-using, recycling and recovering resources.

### **Our Pillars**

- Stewardship: foster industry stewardship to reduce or divert waste from landfill and encourage Nova Scotia's culture of refusing to waste.
- Innovation: enable new opportunities and approaches to waste diversion and reduction.
- Catalyst for Change: create relationships built on trust, lead by example, and bring together environmental change-makers.

# Strategic Plan Overview

Every organization needs a destination, and a map to get there. Divert NS' five-year strategic plan will help us to better guide management and board priorities. We view the plan as a living document, adaptable to our ever-changing new realities. It will be reviewed and updated as we evolve.

Strategic Statement: Be the lead organization on key solid waste-resource issues by stimulating innovation to advance environmental action and efficiency improvements.



### **Issue Leadership:**

Initiate the advancement of evidence-based research and dialogue on the critical issues facing the solid waste-resource system



### Operational & Program Excellence:

Demonstrate leadership by reducing our carbon impact and increasing efficiencies in our programs and operations



### **Fostering Government Relationships:**

Engage with key decision-makers at all government levels to increase the support for Divert NS and understanding of our role, capabilities, and expertise



### **Information Management & Transparency:**

Build and manage a robust waste-resource information system to identify cost saving opportunities, support education and effective decision-making



### **Digital Enablement:**

Enable platforms for digital delivery of administration, services and programming while enhancing our online presence

# Innovation

# Enabling new opportunities and approaches to waste diversion and reduction

**Divert NS approved a** total of \$464,764 to fund seven studies and reports this year.

### **Novapet Funding Boosts Efficiency + Quality**

Divert NS provided \$238,000 in funding to Novapet in Amherst to upgrade their second recycling processing line. The upgrade will increase efficiency and improve the quality of their finished product. Novapet processes more than 5,400 tonnes of recycled PET annually, including all the plastic beverage containers returned for refund in Nova Scotia.



Divert NS Investment \$238,000

# Fuelling Innovation in Waste Diversion

Sustane Technologies has developed an innovative process that separates and transforms municipal solid waste into high-value fuels — including synthetic oils and plastic-free pellets. Divert NS approved \$100,000 for Sustane to help purchase a filtration system that will make their "plastic to oil" fuel market-ready for use in marine transportation and other applications. Sustane aims to create high-value recovery and waste diversion levels, eliminating a wide range of solid wastes from landfills. The company intends to turn almost 90% of the waste in a garbage bag back into valuable

Divert NS Investment \$100,000

commercial products.

### **Innovation**

### Compost + Waste Wallboard = Animal Bedding

Divert NS approved \$27,400 for a research and development project by LP Consulting Ltd. to explore using waste wallboard and municipal compost as a viable and cost-effective alternative for animal bedding. The project will investigate mixture and particle size, bacterial counts, contaminants of concern, and agricultural nutrient value. The findings could positively impact municipal facilities' ability to manage organics, and create additional markets for compost.



Divert NS Investment \$27,400

### **Tackling Abandoned Fishing Gear**

Lost or abandoned fishing gear — or "ghost gear" — can harm ecosystems and create challenges for Nova Scotia's municipal waste management facilities. To help assess current end-of-life fishing gear disposal practices in our province and find diversion solutions, Divert NS invested \$10,000 in a study conducted by The Fishing Gear Coalition of Atlantic Canada. The project collected data on small-craft fishing harbours, the number of vessels operating out of these harbours, the types and suppliers of gear used — and where the largest concentrations of end-of-life gear are generated. This information will be used to design and build a stewardship program for end-of-life fishing gear.



Photo: Baxters Harbour @ Alexa Goodman

Divert NS Investment \$10.000

# Stewardship

Fostering industry stewardship to reduce or divert waste from landfill and encouraging Nova Scotia's culture of refusing to waste



### **Clean Leadership Summer Internship Program**

Divert NS has proudly supported Clean Foundation's Clean Leadership Summer Internship Program since 2019. The program provides internships and educates youth on opportunities available to them in Nova Scotia's green economy. In 2020-2021, Divert NS provided \$150,000 to fund 11 summer internships with municipalities, waste authorities, and organizations involved in solid waste management.

Divert NS Investment \$150,000



# 2020 Enviro-Depot™ Awards

The annual Enviro-Depot<sup>™</sup> of the Year awards recognize and celebrate the Enviro-Depots across Nova Scotia who go above and beyond in customer service and employee relations, engage and support their community, and participate in Divert NS depot initiatives.

2020 Large Depot of the Year: Subway Bottle Exchange, Bible Hill 2020 Small Depot of the Year: Matt's Bottle Exchange, Eastern Passage

# **Stewardship**



### **Enviro-Depot™ Contest**

Enviro-Depots are locally owned, small businesses in our communities. They are a key part of our province's beverage container recycling system. They collect beverage containers from the public and provide refunds on behalf of Divert NS. Thanks to the depot system, the beverage containers collected are very clean, which means a higher quality product for our end markets.

This year the Enviro-Depot<sup>™</sup> Contest challenged Nova Scotians to test their Enviro-Depot<sup>™</sup> recycling knowledge to enter to win one cash prize of \$500 and two cash prizes of \$250. Entrants did not have to answer the quiz questions correctly to be eligible to win—rather, we wanted people to learn more about the Enviro-Depot<sup>™</sup> recycling network.

\$500 grand prize winner: Craig Arthur from Hammonds Plains Runner-up winner of \$250: Amanda Carter from Beaver Bank Runner-up winner of \$250: Emily Martinello from Halifax



### **Champions of the Environment**

In June 2020, Divert NS awarded \$20,000 in scholarships to students who exemplify leadership in protecting our environment. Students submitted an essay on a waste management topic and an overview of their involvement in environmental activities.

**\$5,000 Provincial Scholarship Winner: Michelle Song** Horton High in Greenwich (Annapolis and Kings region)

As founder and co-president of her school's environmental club, Michelle has helped raise environmental awareness, promote sustainability and organize several green initiatives that benefited her school and community.

"Our future must be one where we do not depend on single-use plastics, and instead make sustainable choices that will change our environment and our planet for the better, before it is too late."

From Michelle Song's winning essay, "A Future Beyond Single-Use Plastics"

# Catalyst for Change

Creating relationships built on trust, leading by example, and bringing together environmental change-makers

### **Divert NS Ocean Action Zone**

This year Divert NS teamed up with the Discovery Centre to inspire young environmental change-makers in a Divert NS Ocean Action Zone exhibit. With the look and feel of a working research lab, Centre visitors explore samples of waste found during a local shoreline clean-up to understand and appreciate the impact of waste once it enters the ocean. Visitors then take a deeper dive into the story of plastics within our oceans, learning how it gets there, its long lifespan, and its impact on us and aquatic life. The Divert NS Ocean Action Zone aims to inspire young people to feel empowered and take action in their community to reduce the waste that is entering our oceans.



"This new exhibit is the result of a great partnership with Divert NS. It directly aligns with our goal to inform families in fun ways about the impacts human behaviour can have on our precious waterways and one of Nova Scotia's greatest assets."

Dov Bercovici, President & CEO of Discovery Centre

### **Catalyst for Change**



### **DirectioNS Virtual Summit**

Divert NS' Summit Series aims to connect people to new opportunities and ideas, with the goal of furthering waste diversion. In December 2020, Divert NS hosted the DirectioNS Virtual Summit in partnership with the DirectioNS Council for Vocational Services Society. The Council is a not-for-profit organization representing 30 member agencies throughout the province. They help member agencies deliver services that promote the abilities and inclusion of persons with disabilities in the everyday activities of their community. Agencies have a long history of participating in waste diversion, with several agencies actively engaged in the reuse or recycling of items such as wood, textiles and household goods. Due to the COVID-19 pandemic, the summit was held online. Divert NS presented key findings from a waste diversion survey of member agencies, and three council members presented on their client programs: selling waste wood as kindling, operating a thrift store, and building furniture from plastic lumber.



# **Return of the Reusable Bag!**

Waste Reduction Week in October of 2020 was all about returning to the habit of using reusable bags. Our social media campaign on Facebook and Instagram encouraged people to say goodbye to singleuse plastic bags. To further support Nova Scotians using reusable bags, we created a new page on our website with reusable bag tips.

# **Catalyst for Change**



### 2020 SURVEY - Nova Scotians' Sustainable Practices

In May 2020, Divert NS contracted Narrative Research to survey Nova Scotians about the impact that the COVID-19 pandemic was having on their usual environmental practices. Some key highlights at that time:

- A majority of Nova Scotians typically take beverage containers to the Enviro-Depots for recycling. Among those residents who typically did not visit Enviro-Depots, most opted to put recyclables curbside in a blue bag.
- Most Nova Scotians did not appear to have changed shopping behaviours at the start of the pandemic. The vast majority considered potential food waste when buying groceries. Residents' level of household food waste had generally decreased or stayed the same during the start of the pandemic.
- As a result of any stores' requirements during the pandemic, there was some increased usage of plastic bags when shopping. Four in ten reported using plastic bags and this was the most prevalent change in shopping sustainability actions identified.

The good news: the vast majority of Nova Scotians intend to resume their environmental practices once the pandemic is over.

# 2021 Mobius Award Champions - Catching up with Past Recipients

To celebrate the Mobius Awards, this year we looked back at 21 inspirational past champions, and recognized their continued commitments to diverting waste from landfills and making our province a more beautiful, sustainable place.



# Accomplishments

# Counting on Success: Our Accomplishments in 2020-21

# **Divert NS funding at a glance**

\$6.9 Million

to Nova Scotia's 49 municipalities for diversion credits and funding for local recycling, composting and other programs

\$1.7 Million

(includes allocation to regions) to educate Nova Scotians and build ongoing support for environmental action

\$464,764

Approved for new research projects that support entrepreneurs and encourage innovation in waste reduction

# **Beverage Container Program**



Divert NS collects beverage containers through a network of 78 Enviro-Depots and mobile service locations across the province. This system has enabled Nova Scotia to achieve one of the highest redemption rates in the country.

78

**Network of Enviro-Depots and mobile** service locations across the province

511 Million

containers on which deposits were received (484 million in 2020)

421 Million

containers returned for recycling (392 million in 2020)

82.4%

Recovery rate (80.9% in 2020)

CO2 reduction in greenhouse gas emissions from using compaction trailers

### **Accomplishments**

# **Used Tire Management Program**



1.4 Million

passenger tire equivalents sold (1.5 million in 2020)

1.4 Million

passenger tire equivalents collected (1.4 million in 2020)

100.2%

Recovery rate (89.7% in 2020)

Bicycle tires and tubes collected (2,550 in 2020)

### **Enforcement**



Divert NS provided \$700,000 in funding to the seven waste management regions for enforcement activities.

1,007

Illegal dumps sites reports

7,392

Inspections and audits, and proactive compliance visits

Offense tickets issued

**Court convictions** 

### **Accomplishments**

# Education and Awareness



Divert NS provides education and awareness programs province-wide to encourage Nova Scotians to reduce, reuse, recycle and compost.

\$770,000

distributed towards regional education contracts

\$165,000

to support Clean Foundation, including the Clean Leadership Interns

\$60,000

to support Adopt-A-Highway

\$20,000

awarded in scholarships

11,277

Nova Scotians reached through regional education contract initiatives

# Funding Innovation



Divert NS provides funding to businesses, municipalities, entrepreneurs, and university students to support waste reduction and diversion, increase efficiency, and develop markets for waste-resources.

\$372,854

funding approved for two Value-Added Manufacturing Program projects

\$75,948

funding approved for four Research and Development Program projects

\$15,962

funding approved for one Student Research Grant



### To the Board of Directors of the Resource **Recovery Fund Board Inc. and Resource Recovery** Fund (operating as Divert NS)

#### **Opinion**

We have audited the accompanying combined financial statements of the Resource Recovery Fund Board Inc. and Resource Recovery Fund (operating as Divert NS) ("Resource Recovery Fund"), which comprise the combined statement of financial position as at March 31, 2021, the combined statements of operations, changes in net resources, changes in net financial resources, remeasurement gains and cash flows for the year then ended, and a summary of significant accounting policies and other explanatory information.

In our opinion, the accompanying combined financial statements present fairly in all material respects, the financial position of Resource Recovery Fund Board Inc. and Resource Recovery Fund (operating as Divert NS) as at March 31, 2021, and its results of operations, its changes in its net resources, and changes in net financial resources and cash flows for the year then ended in accordance with Canadian public sector accounting standards.

### **Basis for Opinion**

We conducted our audit in accordance with Canadian generally accepted auditing standards. Our responsibilities under those standards are further described in the Auditor's Responsibilities for the Audit of the Combined Financial Statements section of our report. We are independent of the Entity in accordance with the ethical requirements that are relevant to our audit of the combined financial statements in Canada, and we have fulfilled our other ethical responsibilities in accordance with these requirements. We believe that the audit evidence we have obtained is sufficient and appropriate to provide a basis for our opinion.

#### Other matter

Our audit was conducted for the purpose of forming an opinion on the combined financial statements taken as a whole. The schedule included on Page 31 is presented for purposes of additional information and is not a required part of the combined financial statements. Such supplementary information has been subjected to the auditing procedures applied, only to the extent necessary to express an opinion, in the audit of the combined financial statements taken as a whole.

### Responsibilities of Management and **Those Charged with Governance for the Combined Financial Statements**

Management is responsible for the preparation and fair presentation of these combined financial statements in accordance with Canadian public sector accounting standards, and for such internal control as management determines is necessary to enable the preparation of combined financial statements that are free from material misstatement, whether due to fraud or error.

In preparing the combined financial statements, management is responsible for assessing the Entity's ability to continue as a going concern, disclosing, as applicable, matters related to a going concern and using the going concern basis of accounting unless management either intends to liquidate the Entity or to cease operations, or has no realistic alternative but to do so.

Those charged with governance are responsible for overseeing the Entity's financial reporting process.

### **Auditor's Responsibilities for the Audit** of the Combined Financial Statements

Our objectives are to obtain reasonable assurance about whether the combined financial statements as a whole are free from material misstatement, whether due to fraud or error, and to issue an auditor's report that includes our opinion. Reasonable assurance is a high level of assurance but is not a guarantee that an audit conducted in accordance with Canadian generally accepted auditing standards will always detect a material misstatement when it exists. Misstatements can arise from fraud or error and are considered material if, individually or in the aggregate, they could reasonably be expected to influence the economic decisions of users taken on the basis of these combined financial statements.

As part of an audit in accordance with Canadian generally accepted auditing standards, we exercise professional judgment and maintain professional skepticism throughout the audit. We also:

- Identify and assess the risks of material misstatement of the combined financial statements, whether due to fraud or error, design and perform audit procedures responsive to those risks, and obtain audit evidence that is sufficient and appropriate to provide a basis for our opinion. The risk of not detecting a material misstatement resulting from fraud is higher than for one resulting from error, as fraud may involve collusion, forgery, intentional omissions, misrepresentations, or the override of internal control.
- Obtain an understanding of internal control relevant to the audit in order to design audit procedures that are appropriate in the circumstances, but not for the purpose of expressing an opinion on the effectiveness of the Entity's internal control.

- Evaluate the appropriateness of accounting policies used and the reasonableness of accounting estimates and related disclosures made by management.
- Conclude on the appropriateness of management's use of the going concern basis of accounting and, based on the audit evidence obtained, whether a material uncertainty exists related to events or conditions that may cast significant doubt on the Entity's ability to continue as a going concern. If we conclude that a material uncertainty exists, we are required to draw attention in our auditor's report to the related disclosures in the combined financial statements or, if such disclosures are inadequate, to modify our opinion. Our conclusions are based on the audit evidence obtained up to the date of our auditor's report. However, future events or conditions may cause the Entity to cease to continue as a going concern.
- Evaluate the overall presentation, structure and content of the combined financial statements, including the disclosures, and whether the combined financial statements represent the underlying transactions and events in a manner that achieves fair presentation.

We communicate with those charged with governance regarding, among other matters, the planned scope and timing of the audit and significant audit findings, including any significant deficiencies in internal control that we identify during our audit.

Truro, Canada May 27, 2021

Chartered Professional Accountants

Grant Thornton LLP

# **Combined Statement of Operations**

Year ended March 31

	Budget 2021 (Note 10)	2021	2020
Revenues			
Deposits	\$ 47,192,000	\$ 49,728,461	\$ 47,188,918
Sales of recyclable materials (Note 11)	4,796,000	4,591,047	5,989,625
Tire program	6,261,000	5,905,954	5,695,373
Investment and other income	795,000	562,596	707,887
Rental income	272,000	271,985	187,940
Total revenues	59,316,000	61,060,043	59,769,743
Expenses			
Operating	48,069,000	50,052,547	46,433,456
Administrative	1,999,000	1,777,833	1,818,393
Other expenditures and funding:	,555,	,,,,,	, ,,,,,,,
Approved program grants	1,150,000	1,061,282	1,081,761
Education and communication	2,011,000	1,726,340	1,819,348
Household hazardous waste program	140,000	140,000	140,000
Litter study	100,000	_	-
Municipal enforcement program funding	700,000	700,000	700,000
Programs, development and other funding	700,000	167,024	212,329
Regional chairs and coordinators	346,000	312,448	342,443
	55,215,000	55,937,474	52,547,730
Excess of revenues over expenses before allocations	4,101,000	5,122,569	7,222,013
Municipal solid waste diversion credits (Note 7)	2,870,700	3,881,884	5,055,409
Nova Scotia Environment (Note 7 and Note 8)	820,200	1,109,110	1,211,325
Excess net resources allocation	-	-	450,000
Excess of revenue over expenditures	410,100	131,575	505,279
Accumulated annual net resources, beginning of year	9,739,427	9,739,427	9,234,148
Accumulated annual net resources, end of year (Note 9)	\$ 10,149,527	\$ 9,871,002	\$ 9,739,427

# **Combined Statement of Financial Position**

March 31

	2021	2020
Financial assets		
Cash and cash equivalents	\$ 8,606,560	\$ 9,380,942
Receivables	6,686,655	6,368,063
Accrued receivables	867,105	843,328
Notes receivable (Note 3)	218,789	115,110
Investments (Note 4)	22,434,517	22,009,437
Inventory	99,318	126,874
	38,912,944	38,843,754
Financial liabilities		
Payables and accruals	3,168,556	1,921,692
Municipal solid waste diversion credits payable	6,619,076	8,139,926
Payable to Nova Scotia Environment (Note 7 and Note 8)	1,109,110	1,444,402
Unearned revenue	22,284,000	21,893,000
	33,180,742	33,399,020
Net financial resources	5,732,202	5,444,734
Non-financial assets		
Prepaids	3,287	3,100
Tangible capital assets (Note 5)	4,558,493	4,291,593
	4,561,780	
Accumulated net resources (Note 9)	\$ 10,293,982	\$ 9,739,427

Commitment (Note 13) Impacts of COVID-19 (Note 14)

On Behalf of the Board

M. Ruheej

Director

# **Combined Statement of Changes** in Net Financial Resources

March 31

	Budget 2021 (Note 10)	2021	2020
Excess of revenue over expenditures	\$ 410,100	\$ 131,575	\$ 505,279
Net remeasurement gains (Page 21)	-	422,980	-
Purchase of tangible capital assets	(922,000)	(971,852)	(1,012,194)
Amortization of tangible capital assets	791,020	704,952	687,210
Proceeds on disposal of tangible capital assets	-	-	925
Gain on disposal of tangible capital assets	-	-	(925)
	(130,980)	156,080	(324,984)
<u>Usage of prepaids</u>	(187)	(187)	5,491
Increase in net financial resources	\$ 278,933	\$ 287,468	\$ 185,786
Net financial resources, beginning of year		\$ 5,444,734	\$ 5,258,948
Increase in financial resources		287,468	185,786
Net financial resources, end of year		\$ 5,732,202	\$ 5,444,734

# **Combined Statement of Remeasurement Gains**

March 31

	2021	2020
Accumulated remeasurement gains, beginning of year	\$ -	\$ -
Unrealized gains attributable to portfolio investments	422,980	
Accumulated remeasurement gains, end of year (Note 9)	\$ 422,980	\$ 

# **Combined Statement of Cash Flows**

Year ended March 31

	2021	2020
Increase (decrease) in cash and cash equivalents:		
Operating		
Excess of revenue over expenditures	\$ 131,575	\$ 505,279
Amortization	704,952	687,210
Gain on disposal of tangible capital assets	-	(925)
	836,527	1,191,564
Change in non-cash operating working capital		
Receivables	(342,369)	(261,839)
Inventory	27,556	(44,071)
Prepaids	(187)	5,491
Payables and accruals	(609,278)	169,073
Unearned revenue	391,000	1,004,500
	303,249	2,064,718
Capital		
Proceeds on disposal of tangible capital assets	_	925
Purchase of tangible capital assets	(971,852)	(1,012,194)
	(971,852)	(1,011,269)
Investing		
Proceeds from sale of investments	4,000,000	_
Purchase of investments	(4,000,000)	(6,000,000)
Interest in joint venture	(2,100)	(7,699)
Issue of notes receivable	(228,642)	(32,529)
Repayment of notes receivable	124,963	38,905
	(105,779)	(6,001,323)
Net decrease in cash and cash equivalents	(774,382)	(4,947,874)
Cash and cash equivalents, beginning of year	9,380,942	14,328,816
Cash and cash equivalents, end of year	\$ 8,606,560	\$ 9,380,942

### 1. Nature of operations

The Resource Recovery Fund Board Inc., operating as Divert NS ("Resource Recovery Fund"), is a not-for-profit organization established by the Nova Scotia government to develop and administer industry stewardship programs that increase waste diversion; enable the establishment of new industries based on the processing of materials diverted from the waste stream; and work in partnership with Nova Scotians to improve the province's environment, economy and quality of life by reducing, reusing, recycling and recovering resources.

Under regulation, all revenues earned are deposited to the Resource Recovery Fund, which is the property of the Province of Nova Scotia. All expenditures incurred by the Resource Recovery Fund Board Inc. to operate, administer and fulfil the mandates of the Province of Nova Scotia Solid Waste Management Strategy are expenditures of the Resource Recovery Fund. Accordingly, all assets, liabilities and net resources reported in these financial statements are the property of the Resource Recovery Fund and are held on behalf of the Province of Nova Scotia by the Resource Recovery Fund Board Inc.

#### 2. Summary of significant accounting policies

### **Basis of presentation**

The combined financial statements include the accounts of the Resource Recovery Fund Board Inc. and the Resource Recovery Fund. Significant inter-entity loans and transactions have been eliminated in these combined financial statements. These combined financial statements are the representations of management prepared in accordance with generally accepted accounting principles for provincial governments as established by the Canadian Public Sector Accounting Board (PSA) of Chartered Professional Accountants (CPA) Canada.

#### **Use of estimates**

The preparation of financial statements in conformity with Canadian generally accepted accounting principles requires the Resource Recovery Fund's management to make estimates and assumptions that affect the amounts of assets and liabilities and disclosure of contingent

liabilities at the date of the financial statements and reported amounts of revenue and expenditures during the year. Certain of these estimates require subjective or complex judgements by management that may be uncertain. Some of these items include allowance for doubtful accounts, amortization and unearned revenue. Actual results could differ from those reported.

### **Revenue recognition**

Resource Recovery Fund follows the deferral method of accounting for revenue. Revenue is recognized in the month it is receivable (or received) if the amount can be reasonably estimated and collection is reasonably assured. Interest income is recognized as it is earned.

### **Tangible capital assets**

Tangible capital assets are recorded at cost. Rates and bases of amortization applied to write-off the cost of tangible capital assets over their estimated lives are as follows:

Building	5%, straight-line
Paving	8%, straight-line
Field equipment	20%, straight-line
Processing equipment	12.5%, 20%, straight-line
Leasehold improvements	10%, straight-line
Office and warehouse equipment	20%, straight-line
Computer hardware and software	20%, 33 1/3%, straight-line
Containers • Bags • Tubs	331/3%, straight-line 10%, straight-line
Vehicles	33 1/3%, straight-line
Trailers	14.3%, straight-line

When conditions indicate that a tangible capital asset no longer contributes to the Resource Recovery Fund's ability to provide goods and services, or that the value of future economic benefits associated with the tangible capital asset is less than its net book value, the cost of the tangible capital asset is reduced to reflect the decline in the asset's value. Write-downs are not reversed.

### 2. Summary of significant accounting policies (continued)

#### **Inventory**

Inventory is valued at the lower of cost and net realizable value.

#### Forgivable loans

The Resource Recovery Fund accounts for forgivable loans as conditional grants. The forgivable loans are non-interest bearing and are advanced with repayment not to be expected unless certain conditions are not met.

### Unearned revenue and measurement uncertainty

Unearned revenue represents deposits received for beverage containers that have not been returned for redemption and fees received for tires which will be returned for disposal at a future date. Unearned beverage revenue is sixty (60) days' worth of revenue calculated on the last twelve (12) months' average daily revenue adjusted by the current year's return rate. Unearned tire revenue is calculated on the last three (3) years of tire revenue adjusted by the past six (6) years' average return rate. The actual revenue the Resource Recovery Fund may collect compared to the unearned revenue calculation is uncertain as the calculation is affected by the above management assumptions. However, in the past, the unearned revenue has remained consistent even with updated inputs for the calculation for each fiscal year. As a result, it is expected that the range of uncertainty for the unearned revenue is not significant.

#### Cash and cash equivalents

Cash and cash equivalents include cash on hand, balances with banks and short-term investments with maturity dates of 90 days or less. Bank borrowings are considered to be financing activities.

### Foreign currency translation

The Resource Recovery Fund does not enter into foreign currency futures and forward contracts to reduce its exposure to foreign currency fluctuations. Monetary assets and liabilities denominated in foreign currencies are translated at the period end exchange rate. Revenue and expenditures denominated in foreign currencies are translated at the exchange rate prevailing at the time of the transaction. Translation gains or losses are recognized in the period in which they occur.

### **Budget figures**

The budget figures contained in these combined financial statements were approved by the Board in its original fiscal plan.

#### **Financial instruments**

Financial instruments include cash and cash equivalents, receivables, notes receivable, investments, payables and accruals and municipal solid waste diversion credits payable. They are initially recognized at cost, except for portfolio investments, and subsequently carried at amortized cost using the effective interest rate method, less any impairment losses on financial assets. Portfolio investments with underlying assets quoted in active markets are measured at fair value.

Management assesses each financial instrument to determine whether there is any impairment losses, if there are they are reported in the statement of operations.

Transaction costs related to financial instruments in the amortized cost category are added to the carrying value of the instrument.

Unrealized gains or losses are reported on the statement of remeasurement gains and losses. The realized gain or loss upon derecognition of a financial instrument measured at fair value is recognized in the statement of operations.

#### **Income taxes**

The Resource Recovery Fund is exempt from income taxes under Section 149(I)(d) of the Canadian Income Tax Act.

#### **Joint venture**

The Resource Recovery Fund is part of a joint venture in the Canadian Association of Tire Recycling Agencies (CATRA). This investment is recognized using the modified equity method.

### 3. Notes receivable

	2021	2020
Non-interest bearing notes with variable payments,		
maturing between fiscal 2022 and 2029	\$ 218,789	\$ 115,110

### 4. Investments

Investments consist of the following:

i) Loans receivable from the Province of Nova Scotia – Department of Finance. These loans are issued at interest rates ranging from 1.68% to 2.3% and mature as follows:

	2022	2023	2021 Total	2020 Total
	\$10,000,025	\$ 4,000,000	\$14,000,025	\$ 18,000,025
ii) Principal protected note in April 2024, March 202		uring	8,422,980	4,000,000
iii) Joint venture with Canad Recycling Agencies (CAT		Tire	11,512	9,412
Total investments			\$ 22,434,517	\$ 22,009,437

### 5. Tangible capital assets

			2021	2020
		Accumulated	Net Book	Net Book
	Cost	Amortization	Value	Value
Land	\$ 294,100	\$ -	\$ 294,100	\$ 294,100
Field equipment	122,201	98,985	23,216	47,102
Processing equipment	935,546	415,140	520,406	97,078
Buildings	4,240,629	1,723,795	2,516,834	2,348,678
Paving	272,945	72,785	200,160	221,995
Office and warehouse equipment	324,110	292,558	31,552	60,345
Containers	1,351,648	1,014,078	337,570	293,851
Leasehold improvements	9,508	6,084	3,424	4,375
Computer hardware and software	602,461	578,070	24,391	13,635
Vehicles	65,643	45,115	20,528	34,211
Trailers	2,399,381	1,813,069	586,312	876,223
	\$ 10,618,172	\$ 6,059,679	\$ 4,558,493	\$ 4,291,593

Included in tangible capital assets is \$473,486 relating to the purchase of a new baler. As at March 31, 2021, this asset was not available for use and therefore no amortization was taken.

### 6. Bank indebtedness

The Resource Recovery Fund has an operating credit facility of \$2,000,000 of which nil is used at March 31, 2021 (2020 – \$ nil). Interest is calculated at prime plus 0.5%.

#### 7. Allocations

As stipulated in the agreement with the Nova Scotia Department of Environment:

- a) the Board shall reimbursement the Department up to a maximum of 20% of the net revenue of the Fund for all reasonable services performed and related expenses incurred by the Department; and
- b) the Board shall pay a minimum of 70% of the net revenue of the fund to be divided among municipalities in each region based on the solid waste diverted by the municipality or region

The allocations as presented on the combined statement of operations are determined as follows:

	2021	2020
Excess of revenues over expenses before allocations	\$ 5,122,569	\$ 7,222,013
Net remeasurement gains	\$ 422,980	\$ -
Netrevenue	\$ 5,545,549	\$ 7,222,013
Nova Scotia Environment (20%)	\$ 1,109,110	\$ 1,211,325
Municipal solid waste diversion credits (70%)	\$ 3,881,884	\$ 5,055,409

### 8. Related party transaction

The Resource Recovery Fund reimburses Nova Scotia Environment up to a maximum of 20% of the net revenues of the Fund for services and expenses incurred on the Resource Recovery Fund's behalf. During the year, a reimbursement expense of \$1,109,110 (2020 - \$1,211,325) was recorded. The total liability at the end of 2021 is \$1,109,110 (2020 - \$1,444,402).

### 9. Accumulated net resources

				2021	2020
	Invested in				
	Capital Assets	Restricted	Unrestricted	Total	Total
Balance, beginning of year	\$ 4,291,594	\$ 2,508,253	\$ 2,939,580	\$ 9,739,427	\$ 9,234,148
Excess (deficiency) of revenues over					
expenditures	(704,952)	(156,024)	992,551	131,575	505,279
Net remeasurement gains	-	-	422,980	422,980	-
Transfers	971,851	488,878	(1,460,729)		
Balance, end of year	\$ 4,558,493	\$ 2,841,107	\$ 2,894,382	\$ 10,293,982	\$ 9,739,427
Restricted funds represented by	oy:				
Committed funds (Note 13)		\$ 526,035			
Future projects		2,315,072			
		\$ 2,841,107			
Accumulated net resources rep	oresented by:				
Accumulated annual net resc	ources			\$ 9,871,002	\$ 9,739,427
Accumulated remeasuremer	nt gains			\$ 422,980	
				\$ 10,293,982	\$ 9,739,427

Net resources under the Resource Recovery Fund restricted for future projects, represents funds committed to approved programs and funds internally restricted for funding various future projects as approved and in accordance with the goals and objectives of the Resource Recovery Fund (Divert NS).

### 10. Budget figures

The budgeted figures presented are approved annually by the Board and represent planned revenues and expenses for entity wide operations. The budgeted figures presented are consistent with Public Sector Accounting Standards ("PSAS").

#### 11. Financial instruments risk management

#### Credit risk

Credit risk is the risk of financial loss to the Resource Recovery Fund if a debtor fails to make payments when due. The Fund is exposed to this risk relating to its receivables and notes receivable.

Credit risk is mitigated by management's review of aging and collection of receivables, only 1.5% of receivables are over 60 days. The Fund recognizes a specific allowance for doubtful accounts when management considers the expected amounts to be recovered is lower than the actual receivable.

The Resource Recovery Fund is exposed to investment credit risk through its investments. The maximum exposure to investment credit risk is outlined in Note 4.

There have been no significant changes from the previous year in exposure to risk or policies, procedures and methods used to measure the risk.

### Liquidity risk

Liquidity risk is the risk that the Resource Recovery Fund will encounter difficulty in meeting the obligations associated with its financial liabilities. The Resource Recovery Fund is exposed to this risk mainly in respect of its payables and accruals and municipal solid waste diversion credits payable. At balance date, the Resource Recovery Fund has available financial assets to meet these obligations and there was no significant change in exposure from the prior year.

#### Market risk

Market risk is the risk that the fair value or future cash flows of a financial instrument will fluctuate as a result of market factors. Market risk comprises three types of risk: currency risk, interest rate risk and other price risk. The Resource Recovery Fund is mainly exposed to currency and price risk related to its sales of recyclable materials.

The currency risk is predominately US funds. The average US exchange rate was \$1.3219 for the twelve-month period. As at March 31, 2021 the receivables denominated in US currency were approximately \$732,662 (2020 - \$566,089).

The price risk is related to fluctuations in commodities. During the year commodity prices for PET and aluminium fluctuated by approximately 16.17%. This fluctuation could result in an increase or decrease of sales by approximately \$816,708. The Resource Recovery Fund participates in a national buying group on certain of its commodity sales to minimize the risk.

There have been no significant changes from the previous year in the exposure to risk or policies, procedures and methods used to measure the risk.

#### 12. Excess Net Resources

As stipulated in the agreement with Nova Scotia Environment (NSE), the Board shall endeavour to limit its unrestricted accumulated net resources to 5% of gross revenues during any particular fiscal year. In the current year, unrestricted accumulated net resources did not exceed 5% of gross revenues (2020 - \$ nil). In the event that unrestricted accumulated net resources does exceed 5% of gross revenues by \$100,000 or more, the Board shall recommend to the Minister a proposed distribution of the excess.

#### 13. Commitment

The Resource Recovery Fund has entered into agreements with specific organizations and businesses to provide funding for various recycling programs across Nova Scotia. At March 31, 2021, \$526,035 (2020 - \$193,181) of the restricted for approved programs resources has been committed under these agreements.

### 14. Impacts of COVID-19

The spread of COVID-19 has severely impacted many local economies around the globe. In many countries, including Canada, businesses are being forced to cease or limit operations for long or indefinite periods of time. Measures taken to contain the spread of the virus, including travel bans, quarantines, social distancing, and closures of nonessential services have triggered significant disruptions to businesses worldwide, resulting in an economic slowdown.

### 14. Impacts of COVID-19 (continued)

To date the impact on the company has been minimal. Beverage revenue was not adversely affected and actually increased from the prior fiscal year. It is not anticipated to decrease in the upcoming year. The organization's investments are comprised of promissory notes with the province (\$14 million) at locked in rates and the remainder (\$8.4 million) is held in principal protected notes which guarantees the principal upon maturity. Rental income is tied to a lease agreement that is in place for the next six years.

As a form of COVID-19 relief, some of the Enviro-depots were advanced handling fees in April 2020 in the aggregate amount of \$151,639; the balance owing to Divert NS at March 31, 2021 is \$62,739 and it is expected to be received in full by August 2021.

The duration and impact of the COVID-19 outbreak is unknown at this time, as is the efficacy of the government and central bank interventions. It is not possible to reliably estimate the length and severity of these developments and the impact on the financial results and condition of Divert NS in future periods.

# **Combined Statement of Operating Expenses**

Year ended March 31	Budget	: 2021		
	(No	ote 10)	202	21 2020
Inventory, beginning of year	\$ 118	3,000	\$ 126,87	74 \$ 82,803
Amortization	295	5,000	289,9	12 289,708
Central processing expenses				
Amortization	132	2,000	131,07	72 117,557
Building	8:	2,500	50,95	60 41,505
Forklift – maintenance and propane	2	1,000	17,35	22,550
Meetings and travel	2	5,000	5,03	22,994
Postage, delivery and office		1,500	15	31 1,357
Professional fees	2	5,000	4,76	13,657
Repairs and maintenance:				
Bulk bags and containers	18	3,000	29	1,000
Salaries and benefits	454	4,500	431,19	6 440,610
Shipping supplies		_		- 46,659
Telecommunications	6	5,000	7,06	5,345
Training	1	5,000	2,57	4,680
Vehicle	:	2,500	56	58 221
Deposit refunds	20,785	5,000	21,674,54	20,247,289
Enviro-Depot handling fees	18,618	3,000	19,520,88	35 17,673,568
Insurance	68	3,000	93,58	66,404
Local cartage	2,569	9,000	2,450,89	2,373,694
Non-deposit materials	57	2,000	45,34	.8 48,337
Other	145	5,000	174,70	01 42,424
Regional processing	796	5,000	626,20	8 631,617
Used tire management program	3,968	3,000	4,497,90	4,386,351
	48,18	7,000	50,151,86	65 46,560,330
Inventory, end of year	118	3,000	99,31	8 126,874
	\$ 48,069	),000	\$ 50,052,54	\$ 46,433,456

# **Combined Statement of Administrative Expenses**

Year ended March 31

	Budget 2021		
	(Note 10)	2021	2020
Amortization	\$ 162,000	\$ 150,329	\$ 165,760
Bad debt	6,000	2,217	7,838
Bank charges and interest	14,000	13,046	13,169
Board fees and expenses	80,000	59,326	75,879
Building	185,000	156,031	148,628
Dues and fees	7,000	6,913	6,961
Insurance	87,000	100,574	87,222
Meetings and travel	52,000	2,839	37,281
Office	27,000	38,237	23,377
Postage, printing and delivery	7,000	3,409	3,555
Professional development	40,000	29,801	37,457
Professional fees	155,000	101,328	98,401
Public relations	60,000	34,915	55,838
Salaries and benefits	1,020,000	992,745	978,382
Technology support and licensing	75,000	71,986	65,315
Telecommunications	12,000	14,137	13,330
Website development and hosting	10,000	_	
	\$ 1,999,000	\$ 1,777,833	\$ 1,818,393

# Supplementary Schedule of Individual and Combined Statements of Operation

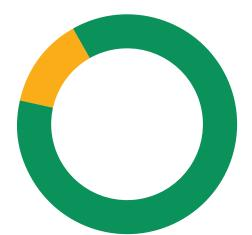
Year ended March 31, 2021	Racour	ce Recovery		Resource			
	Resource Recovery Fund Board Inc.		Red	Recovery Fund		Combined	
Revenues							
Administrative <sup>1</sup>	\$	52,747,284	\$	-	\$	-	
Deposits		_		49,728,461		49,728,461	
Sales of recyclable materials		_		4,591,047		4,591,047	
Tire program		_		5,905,954		5,905,954	
Investment and other income		_		562,596		562,596	
Rental income		_		271,985		271,985	
Total revenues		52,747,284		61,060,043		61,060,043	
_							
Expenses				-00-			
Operating		49,470,367		582,180		50,052,547	
Administrative <sup>1</sup>		1,625,287		52,899,830		1,777,833	
Other expenditures and funding							
Approved program grants		_		1,061,282		1,061,282	
Education and communication		1,651,630		74,710		1,726,340	
Household hazardous waste program		-		140,000		140,000	
Municipal enforcement program funding		_		700,000		700,000	
Programs, development and other funding		_		167,024		167,024	
Regionals chairs and coordinators		_		312,448		312,448	
		52,747,284		55,937,474		55,937,474	
Excess of revenues over expenses before allocations		_		5,122,569		5,122,569	
				- 00- 00		- 00- 00	
Municipal solid waste diversion credits		_		3,881,884		3,881,884	
Nova Scotia Environment		_		1,109,110		1,109,110	
Excess net resources allocation						-	
Excess of revenues over expenditures	\$	_	\$	131,575	\$	131,575	

<sup>&</sup>lt;sup>1</sup>Administrative revenue and expenses of \$52,747,284 have been eliminated at consolidation.



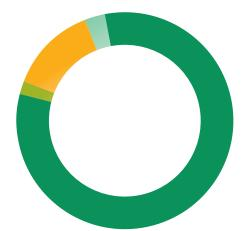
# **Divert NS Revenue**

	Beverage Deposits	
	Sales of recyclable materials	
10%	■ Tire program	
2%	Rental, investment and other income	



# **Program Expenditures Detail**

\$ 6,854,332	Municipal Funding
\$1,109,110	Nova Scotia Environment and Climate Change



# **Total Operational & Program Expenditures**

	Operation Costs
	Other Mandates
\$7,963,442	Program Expenditures
_	Administration

# Governance



Ken Meech, Board Chair



Marc Britney, Board Vice Chair



Angus Bonnyman, President, Bonnymans' Wild Blueberries & Natural Products Ltd.



Calla Farn, Vice President, Corporate Affairs, Canadian Stewardship Services Alliance



Cari Gray, Production Shop Manager, Michelin North America (Canada) Inc.



Craig Lake, Geotechnical Engineering Professor, Dalhousie University



Amanda McDougall, Mayor, Cape Breton Regional Municipality



Robert Parker, Warden, Municipality of Pictou County



Laurel Schut, Co-Director of FOUND Forgotten Food and Instructor/Curriculum Development at Dalhousie University's College of Sustainability



Tom Taggart, Councillor, Municipality of Colchester

Toll-free 1.877.313.7732 | Local 902.895.7732 35 Commercial Street, Suite 400 Truro, Nova Scotia B2N 3H9

info@divertns.ca | DivertNS.ca

Divert NS is the registered business name of the Resource Recovery Fund Board, Inc.

