CIVIL ENGINEERING APPLICATIONS OF TIRE DERIVED AGGREGATE

Dana N. Humphrey, Ph.D., P.E. Professor of Civil Engineering University of Maine

Presented to: Resource Recovery Fund Board Halifax, Nova Scotia February 20, 2009

Tire Derived Aggregate – TDA



Why use TDA?

- TDA has properties that civil engineers need
 - Lightweight (1/3 soil)
 - Low earth pressure (1/2 soil)
 - Good thermal insulation (8 times better)
 - Good drainage (10 times better)
 - Compressible

Why use TDA?

 TDA is often the <u>cheapest</u> alternative if you need its unique properties

Why use TDA?

- Can use lots of tires!!!
 –100 tires per M³ of TDA fill
 - –1.6 million tires for landslide stabilization, St. Stephens, NB
 - -1.2 million tires for highway embankment, Portland, Maine
 - 1 million tires for leachate collection system in Delaware

Specifications

- Type A drainage, insulation & vibration damping
 - 100% passing 4-in. sieve
 - Minimum of 90% passing 3-in. sieve
 - Maximum of 5% passing 4.75-mm (no. 4) sieve
- Type B lightweight fill
 - 100% smaller than 18-in. max. dimension
 - 90% smaller than 12-in. max. dimension
 - Maximum of 50% passing 3-in. sieve
 - Maximum of 25% passing 1.5-in. sieve
 - Maximum of 1% passing 4.75-mm (no. 4) sieve

Guidelines

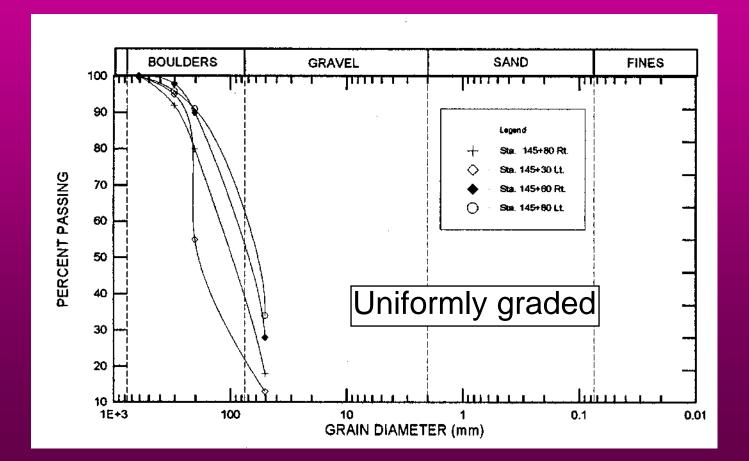
- ASTM D6270 "Civil Engineering Applications of Scrap Tires"
 - -Revised standard approved in 2008
- Guidelines to limit heating
- Water quality

Engineering properties of TDA

- Gradation
- Unit weight
- Compressibility
- Time dependent settlement
- Shear strength

- Specific gravity Adsorption
- Resilient modulus
- Lateral earth pressure
- Permeability
- Thermal conductivity

Typical gradation 300-mm minus



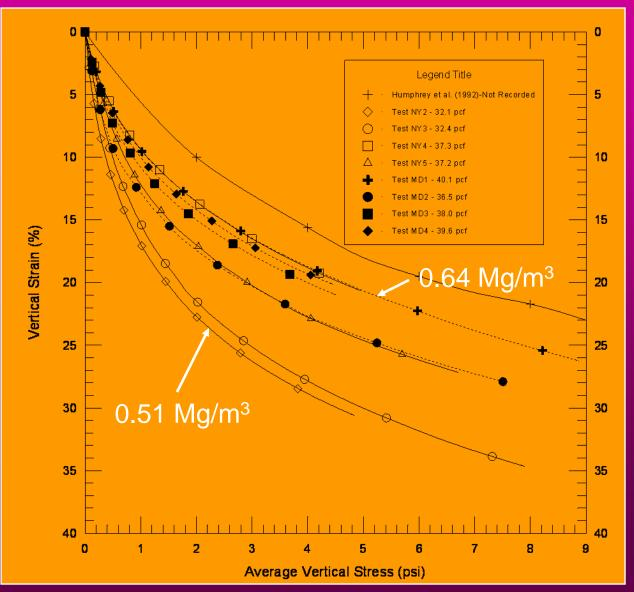
Compacted Unit Weight

- Little compactive energy needed to reach maximum density
- Water content has no effect
- Typical values
 - Loose 0.3 to 0.5 Mg/m³
 - Compacted 0.6 to 0.7 Mg/m^3
 - Soil 2 Mg/m³
- UNIT WEIGHT INCREASES AS TDA COMPRESSED!!!

Compressibility

- Need to know compressibility:
 - Estimate overbuild
 - Estimate in-place unit weight
- Typical test results

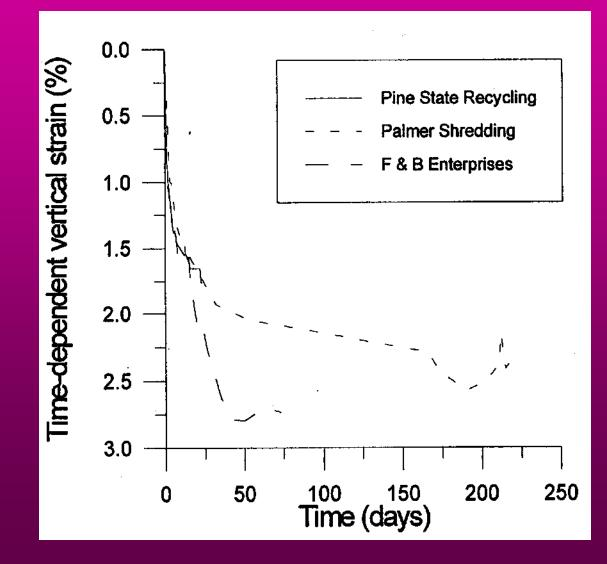
Typical results – low stress



Time Dependent Settlement

- Measured for 4.3-m thick TDA fill with 36 kPa surcharge
- Used 75 mm TDA from two suppliers and 38 mm TDA from a third supplier
- 2 to 3% strain in first two months

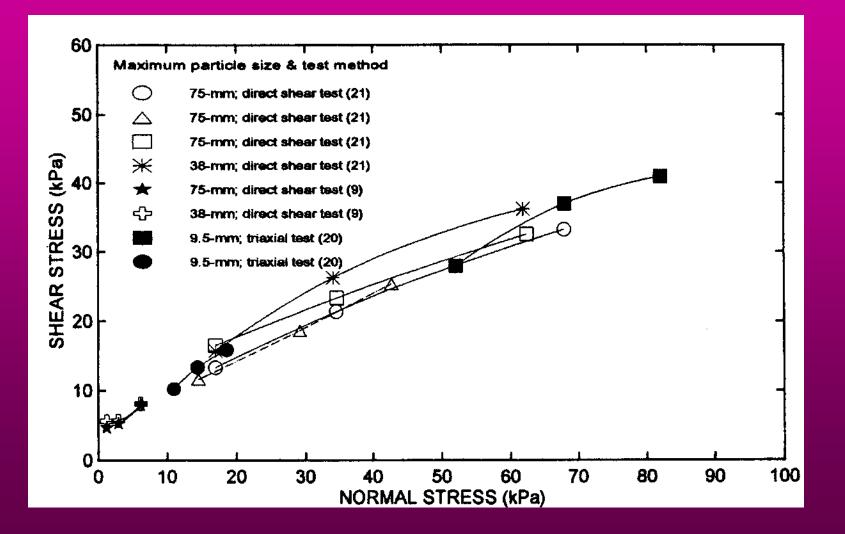
Time Dependent Settlement



Shear Strength

- Direct shear \approx triaxial shear
- Typical shear stress vs. deformation
- Failure envelopes

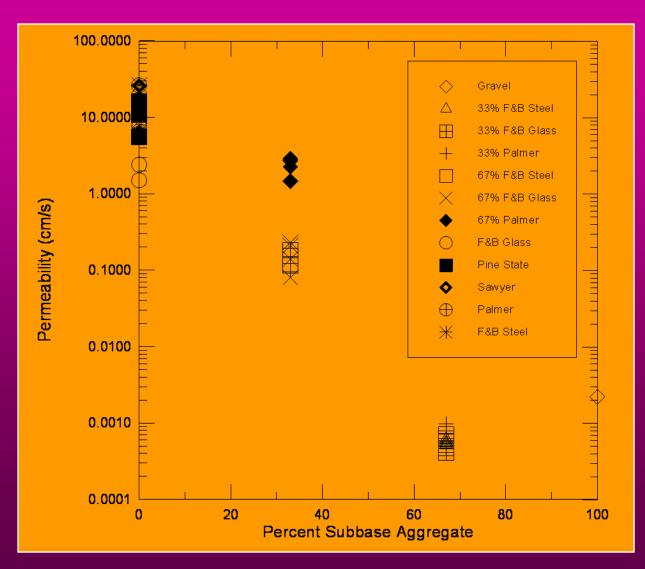
Failure envelope



Hydraulic conductivity (permeability)

- Much greater than most soils
- Test method
 - Constant head permeability apparatus
- Results range from 0.58 to 23.5 cm/s
- Mixture of TDA and soil

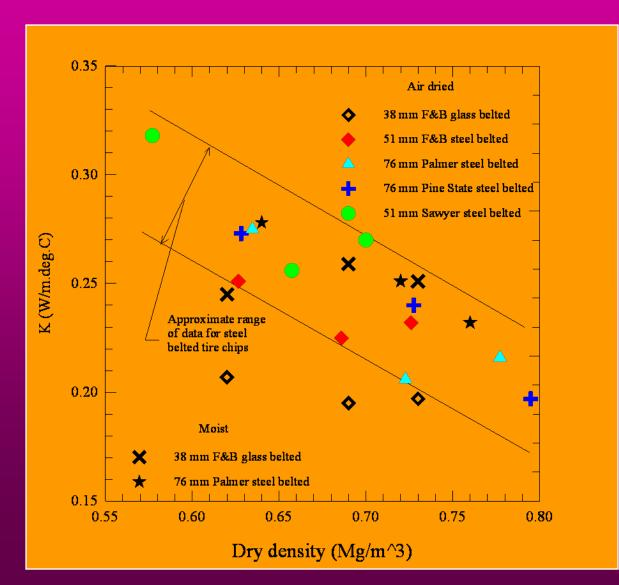
Mixture of TDA and aggregate



Thermal conductivity

- Results from Shao, et al. (1995) 0.0563 to 0.0988 BTU/hr/ft/°F
- Results from Humphrey and Eaton 0.1 to 0.2 BTU/hr/ft/°F
- For soils typical value is 1 BTU/hr/ft/°F

Thermal conductivity



Internal Heating Three projects with problems

• Ilwaco, Washington

• Garfield County, Washington

Glenwood Canyon, Colorado

Guidelines to limit embankment heating Type I fills (< 1 m thick)

- No TDA contaminated with gasoline, oil, grease, etc.
- Maximum of 50% passing 38 mm sieve
- Max. of 5% passing No. 4 (0.074-mm) sieve

Guidelines to limit embankment heating Type II fills (1 to 3 m thick)

- No TDA contaminated with gasoline, oil, grease, etc.
- Maximum of 50% passing 75-mm sieve
- Maximum of 25% passing 38-mm sieve
- Max. of 1% passing No. 4 (0.074-mm) sieve
- Limit exposed steel belt
- 3-m max. TDA layer thickness
- Minimize access of fill to water & air

WATER QUALITY EFFECTS

WATER QUALITY EFFECTS OF TDA



Statistical analysis of data

- "There are three kinds of lies: lies, damn lies, and statistics." --- Mark Twain
- Environmental decision makers and statistics
- Computing means (averages)
 - Example: 0.15, 0.37, 0.26, 0.14 mg/L Mean = (0.15 + 0.37 + 0.26 + 0.14)/4 = 0.23 mg/L
 - Problem: 0.15, 0.37. 0.26, <0.10 Mean = ?!!?*!?
 - Solution: Dennis Helsel, U.S. Geological Survey
- Variability standard deviation

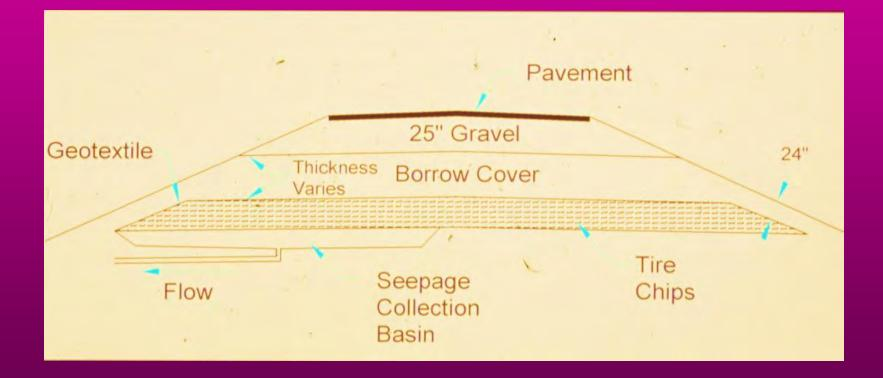
Available data

- Laboratory studies
- Direct vs. indirect measurements
- Above vs. below ground water table
- Filtered vs. unfiltered
- Effect on people drinking water standards
- Effect on aquatic life toxicity evaluation
- Is there a control?

Ground Water Quality

- Above groundwater table
 - Primary standards
 - Secondary standards
 - Organics
 - Toxicity evaluation

North Yarmouth Field Trial



Collection Basin North Yarmouth, ME



Collection points North Yarmouth, ME



Above GWT – Metals with Primary Standard

- Arsenic (As)
- Barium (Ba)
- Cadmium (Cd)
- Chromium (Cr)
- Copper (Cu)
- Lead (Pb)
- Mercury (Hg)
- Selenium (Se)
- Thallium (TI)

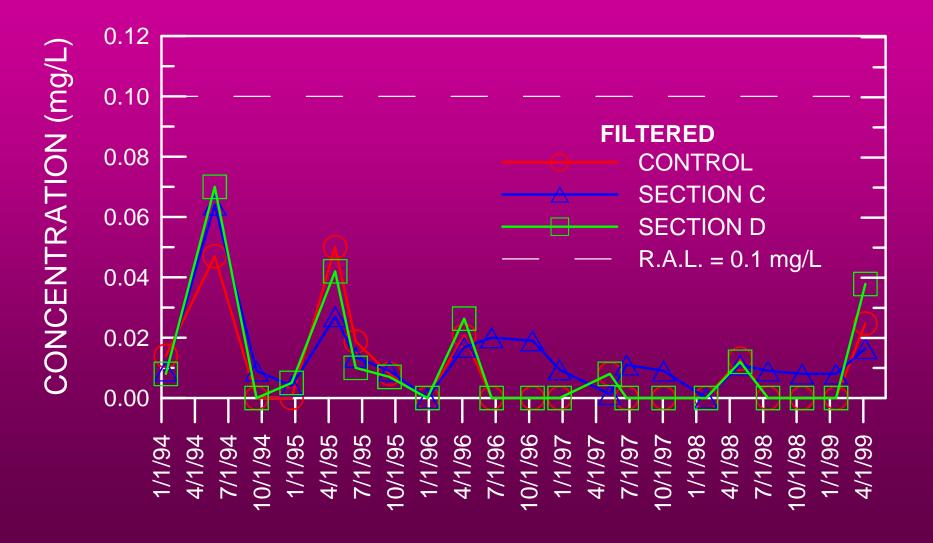
- All below primary drinking water standard

Barium (Ba)

Control	0.069 mg/L
TDA – Section C	0.034 mg/L
TDA – Section D	0.040 mg/L

Regulatory limit = 2 mg/L

Chromium Concentration



Chromium (Cr)

Control	0.012 mg/L
TDA – Section C	0.013 mg/L
TDA – Section D	0.012 mg/L

Statistically equal with 90% confidence

Regulatory limit = 0.1 mg/L

Above GWT – Metals with Secondary Standard

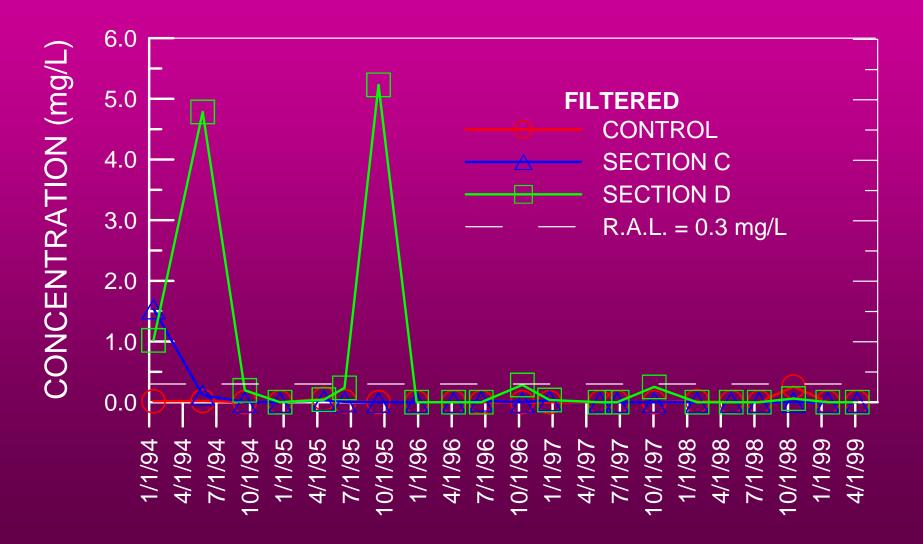
- Aluminum (Al)
- Chloride (Cl-)
- Copper (Cu)
- Fluoride (FI)
- Iron (Fe)
- Manganese (Mn)
- Silver (Ag)
- Zinc (Zn)

Selected metals with secondary standard

	Iron (Fe)	Manganese (Mn)	Zinc (Zn)
Control	0.020	0.042	1.10
TDA – Section C	0.079	4.38	0.011
TDA – Section D	0.556	2.56	0.011
Regulatory Limit	0.3	0.05	5

Concentrations in mg/L

Iron Concentration



Volatile organics (EPA 8260)

- 82 targeted compounds
 DL = 5 μg/L for most compounds
- Dec. 95 & April 96- all compounds below DL
- June 99
 - Control section toluene 70 μ g/L
 - TDA section D trace (< 5 μg/L) of 1,1-
 dichloroethane and 4-methyl-2-pentanone
 - TDA section C all below DL

Semivolatile organics (EPA 8270)

- 69 targeted compounds
 - Base neutral extractable, acid extractable, polyaromatic hydrocarbons
 - DL = 5 μ g/L for most compounds
- Dec. 95 & April 96 All compounds below DL
- June 99
 - Control section 3&4-methylphenol (100 μ g/L), benzoic acid (25 μ g/L) & phenol (74 μ g/L)
 - TDA sections C & D tentatively identified 2-(4morpholinyl)-benzothiazole

Above GWT - Toxicity Evaluation

- Seven-day survival & growth with larval fathead minnows
- Three-brood survival & reproduction with crustacean *ceriodaphnia dubia*

- Exponent Environmental

Fathead minnows

Sample	Survival 11/8/00	Survival 1/1/02	Growth 11/8/00	Growth 1/1/02
TDA C+D	>100%	>100%	>100%	>100%
Control	>100%	>100%	>100%	>100%

Ceriodaphnia dubia

Sample	Survival 11/8/00	Survival 1/1/02	Repro- duction 11/8/00	Repro- duction 1/1/02
TDA C+D	>100%	>100%	>100%	>100%
Control	>100%	>49%	>49%	>28%

TDA above water table North Yarmouth Field Trial

- Primary drinking water standards
 No effect
- Secondary drinking water standards
 - Manganese & iron
 - Not significant
- Organics
 - No significant effect
- Toxicity
 - No significant effect

Overview of TDA use in Construction

- Lightweight fill
- Insulation to limit frost penetration
- Retaining wall & bridge abutment backfill
- French drains and drainage layers for roads and landfills
- Leachfields for septic tanks
- Vibration damping
- Uses of whole tires

TDA as Lightweight Fill for Embankment Construction

Weak foundation soils

 Increase slope stability
 Reduce settlement

Landslide stabilization

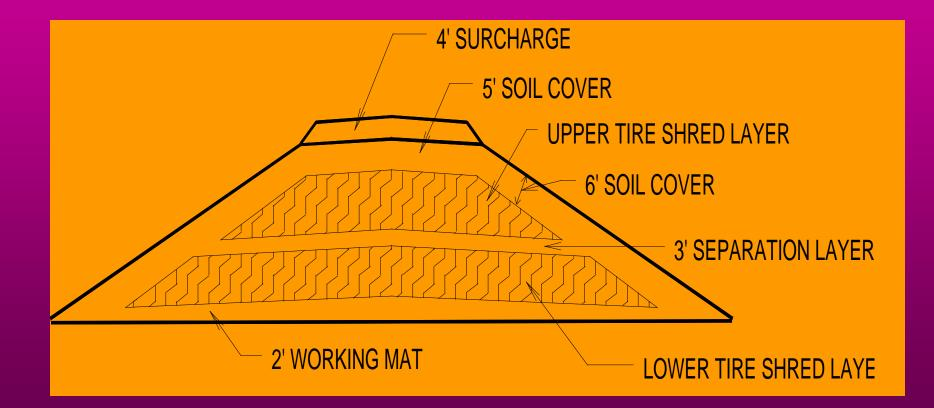
Major highway projects

- Landslide stabilization, Roseburg, OR
- Jetport Interchange, Portland, ME
- Connector Interstate, Denver, CO
- North Abutment, Merrymeeting Bridge, Topsham, ME
- Dixon Landing Interchange, Milpitas, CA
- Livingston St., Tewksbury, Mass.
- St. Stephens, New Brunswick

Portland Jetport Interchange

- PROBLEM: Embankment Constructed on weak marine clay
- SOLUTION: Use TDA for the core of the embankment (1.2 million PTE)
- CHEAPEST SOLUTION: Maine
 Turnpike Authority saved \$300,000

Typical Cross Section



First load of TDA



Overview of construction



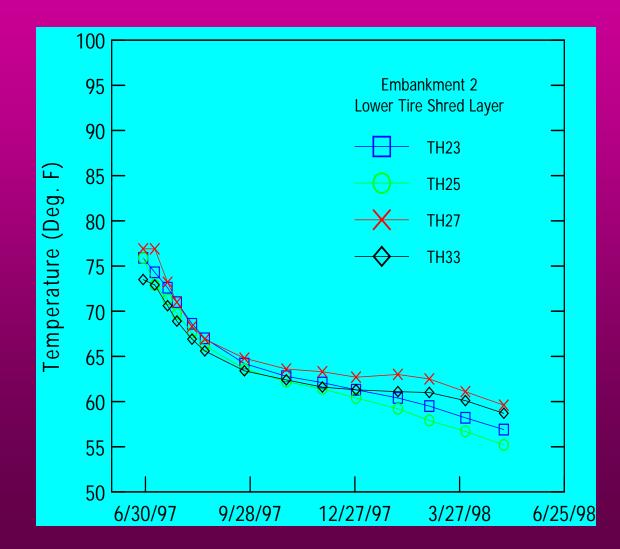
Spreading TDA with dozer



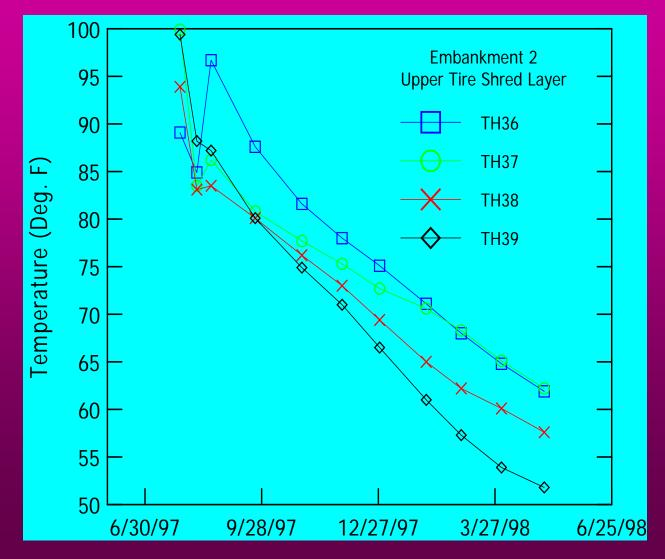
Completed embankment



Temperatures in lower layer



Temperature in upper layer



Livingston Street Reconstruction Tewksbury, Massachusetts

Lead Engineer: Stephens and Associates

- Problem:
 - 4 m of fill compressed peat layer to 2 m thick!!!!
 - Up to 1 m of settlement in 24 years
- Solution:
 - Reconstructed 240 m section with Type B TDA
 - Used 200,000 tires
 - \$220,000 cost savings

Excavate to top of peat layer



Geotextile separation layer



Type B TDA



Current status

- Project completed six years ago
- Long term settlement eliminated
- No pavement cracking or rutting
- Awarded project of the year by Massachusetts Consulting Engineers Council, 2003

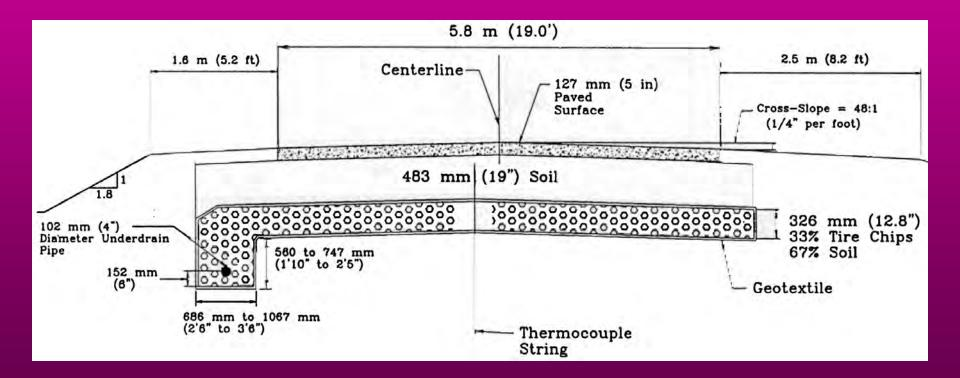
Insulation & drainage layers for roads

- Problem loss of strength during spring thaw
- Why frost penetration and ice lenses
- Solution Use TDA to limit frost penetration & drain excess water

Whitter Farm Road UMaine Campus

- Dead-end road that serves UMaine Farm
- 76 m long
- 150 or 300-mm thick layer of Type A TDA
- 100% TDA
- 67%/33% & 33%/67% TDA/soil mixtures
- 279 or 483-mm gravel cover
- 127 mm pavement

Witter Farm Road Typical Cross Section



Excavate to grade



Excavate Edge Drain



Place Edge Drain



Compact Edge Drain (high tech)



Compact Edge Drain (low tech)



Place TDA



Place & Compact Soil Cover



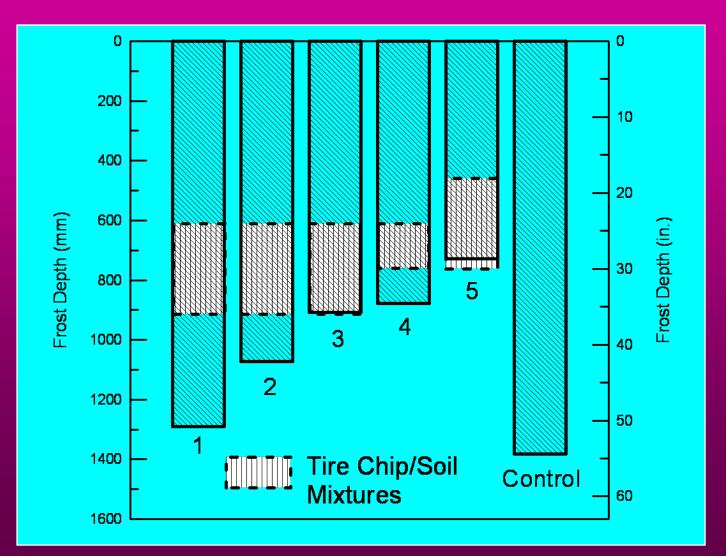
Place Pavement



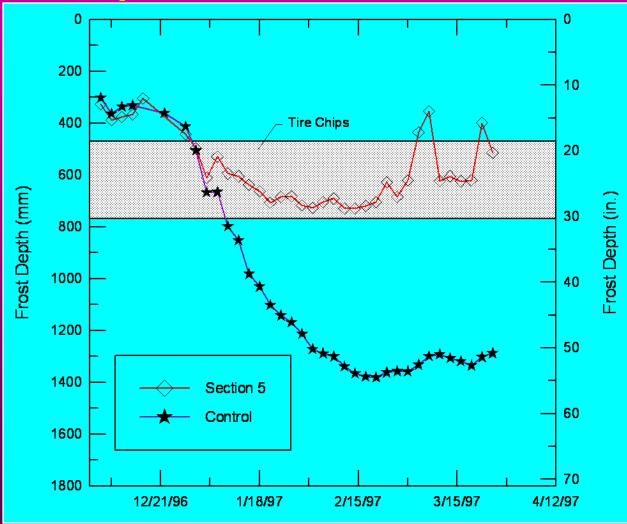
Completed Project



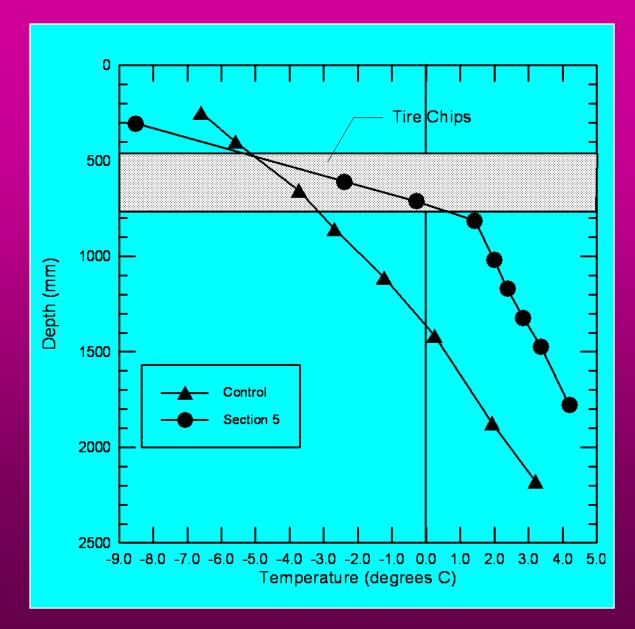
Maximum frost penetration



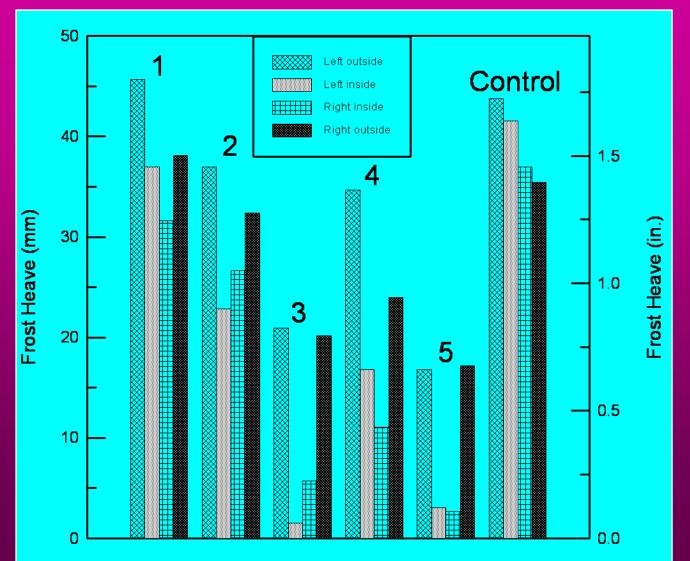
Frost penetration vs. date



Temperature profile on 2/14/97



Frost heave



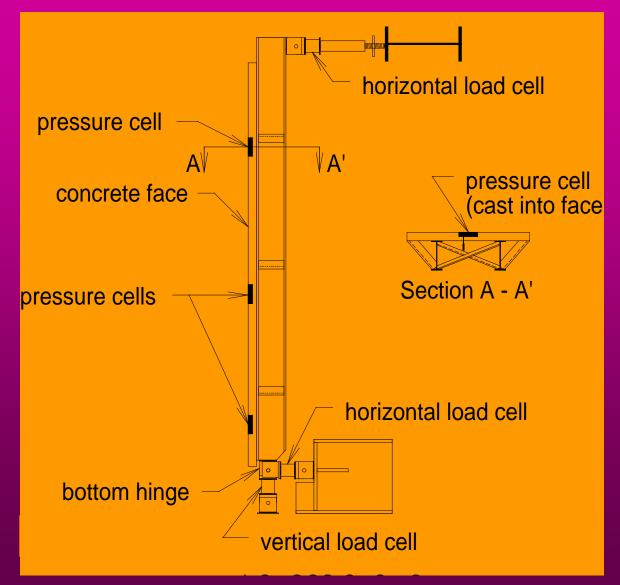
Why use TDA for retaining wall backfill?

- Low unit weight (0.8 Mg/m³)
- Free draining (k > 1 cm/s)
- Good thermal insulation

 (8 x better than soil)
- 100 tires per m³!



UMaine instrumented front wall



Construction of UMaine wall test facility




Construction Continues




Overall view of UMaine wall test facility



Interior of UMaine wall test facility



Loading TDA



Compacting TDA in UMaine wall test facility




Surcharge Blocks

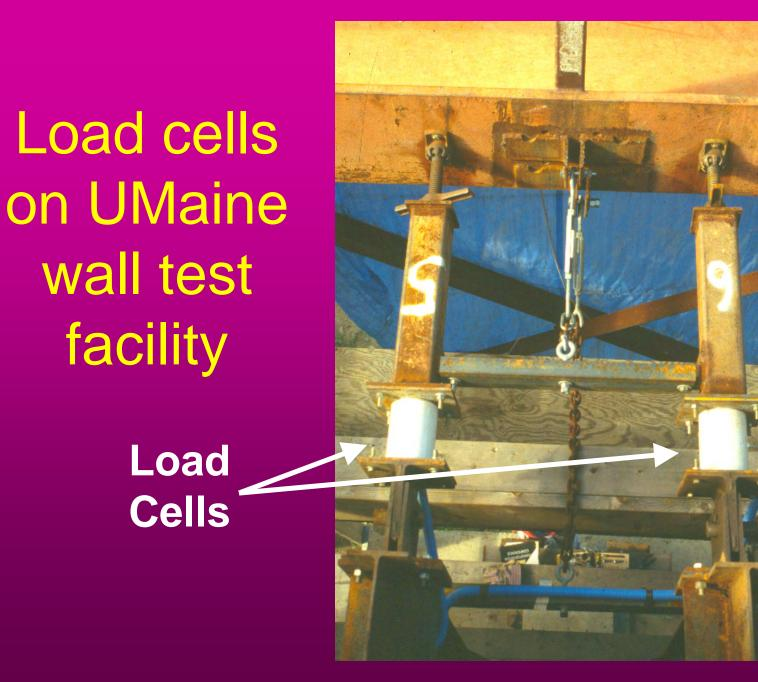


Test facility fully loaded

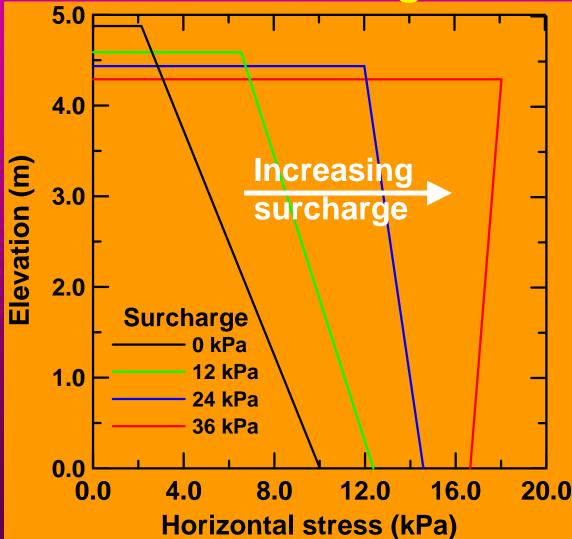
Surcharge blocks

Removable backwall

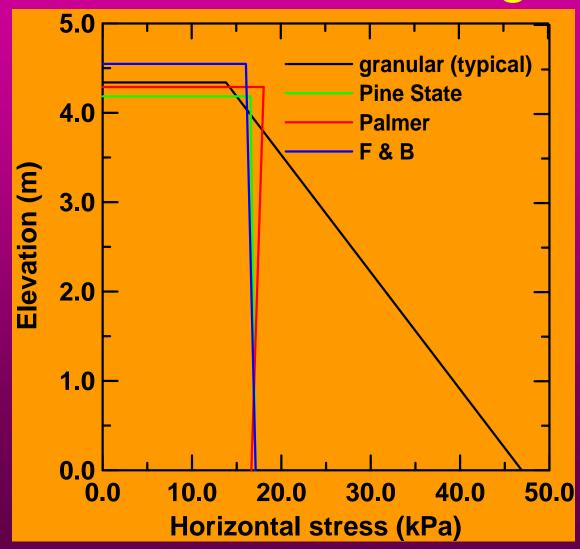




At-rest stress distribution at four surcharges



At-rest stress distribution at 35.9 kPa surcharge

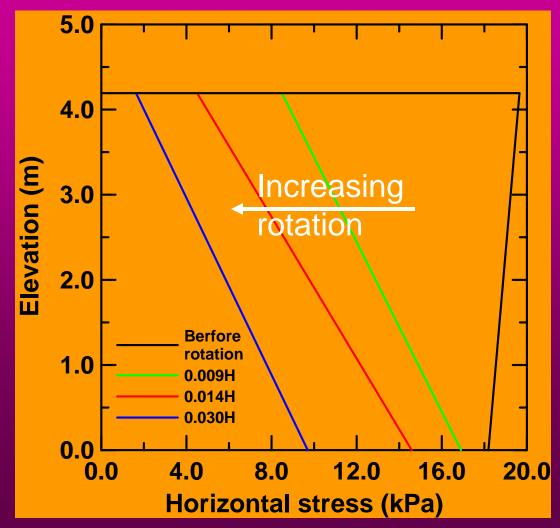


Rotating wall away from backfill

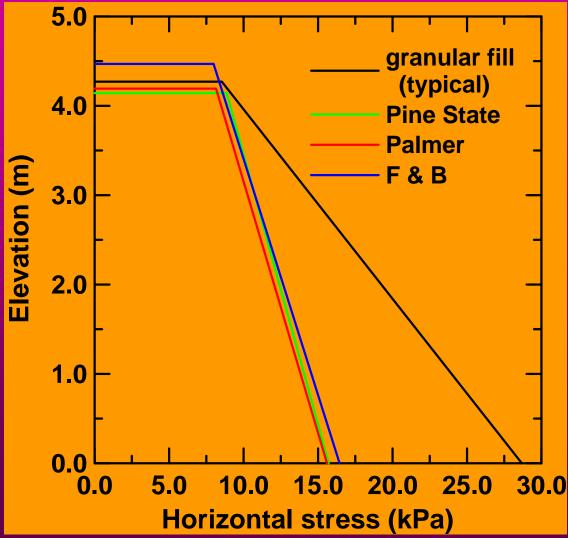
Screw Jacks



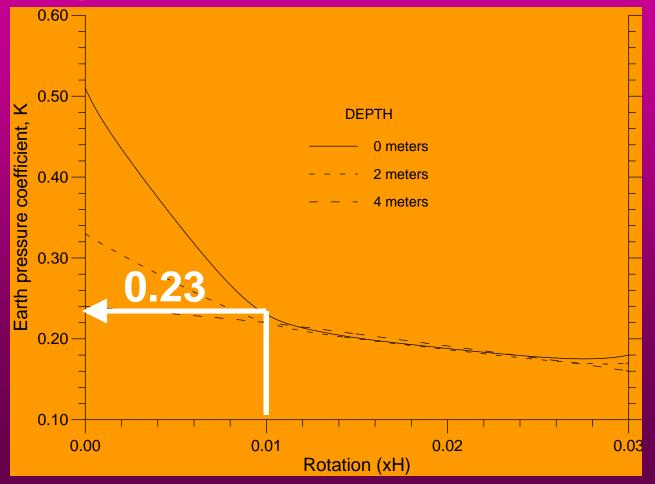
Stress distribution for wall rotations of zero to 0.03H




Stress at 35.9 kPa surcharge and 0.01H rotation



Effect of rotation on earth pressure coefficient





Backwall completely removed

Close-up of TDA



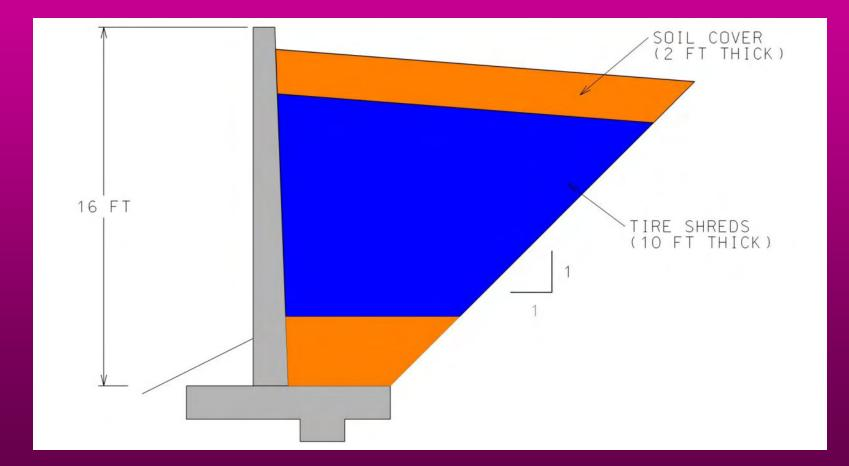
Removing TDA at Completion of Test



Wall 119 in Riverside, CA

- Freeway widening
- Objective: show that reduced earth pressures can reduce overall wall construction costs
- Length: 79 m
- Tires used: 75,000 PTE

Wall 119 cross section



Rt. 91 wall during construction



Placing TDA



Compacting TDA



Close-up of TDA

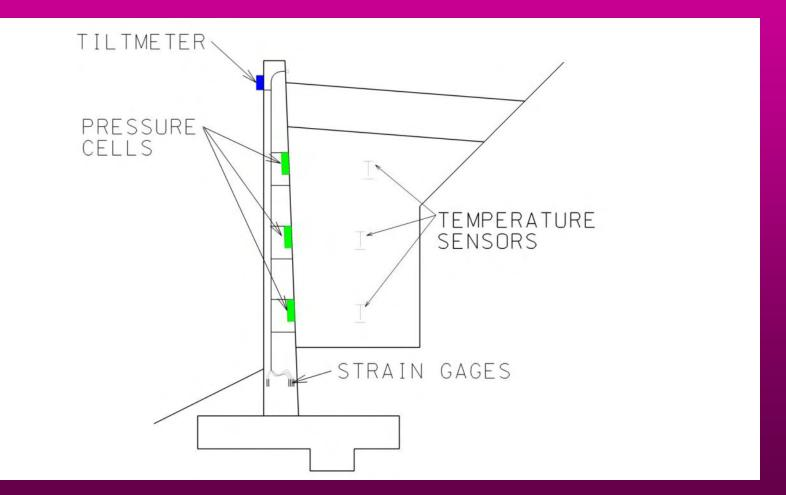


Placing soil cover

Heavy equipment Immediately behind wall!!!

2003 9 19


Rt. 91 wall instrumentation



Rt. 91 pressure cells



Rt. 91 strain gages

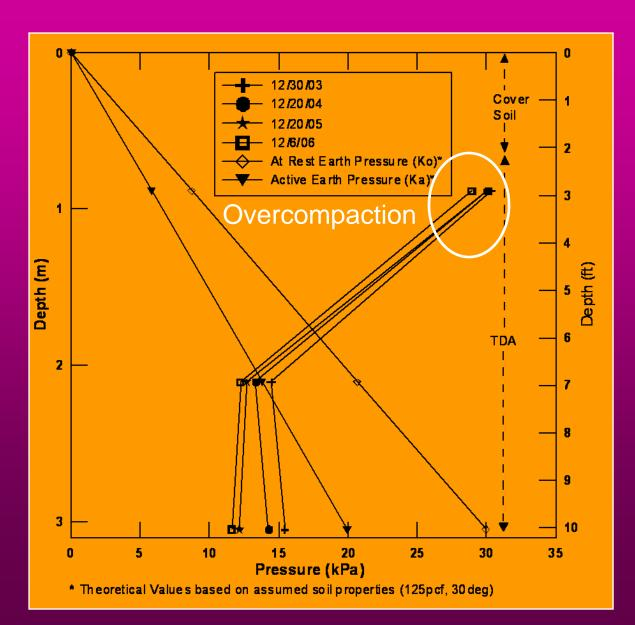




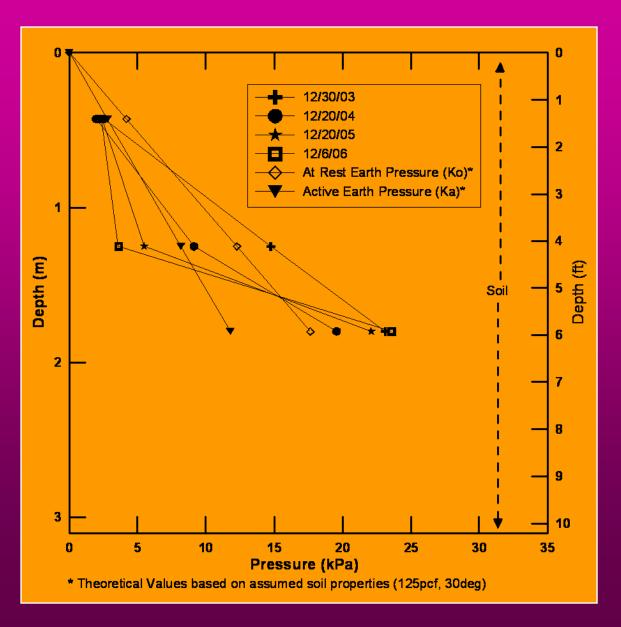
Rt. 91 tilt meters



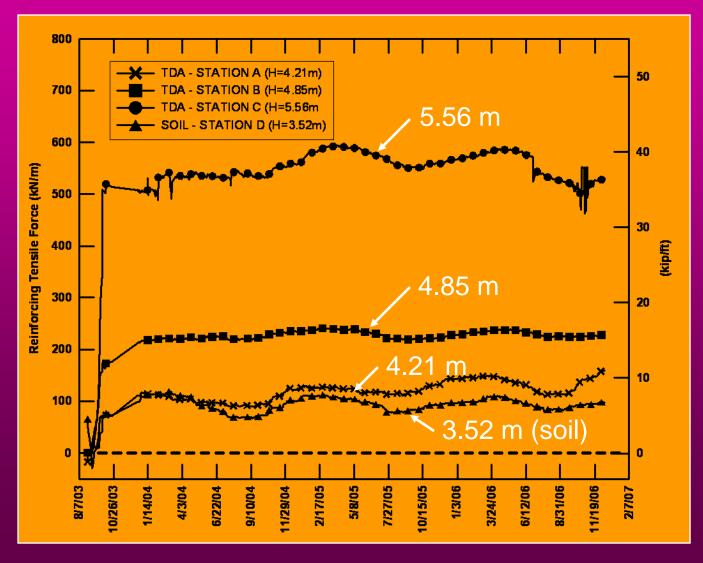
Pressure distribution for TDA



Pressure distribution for soil



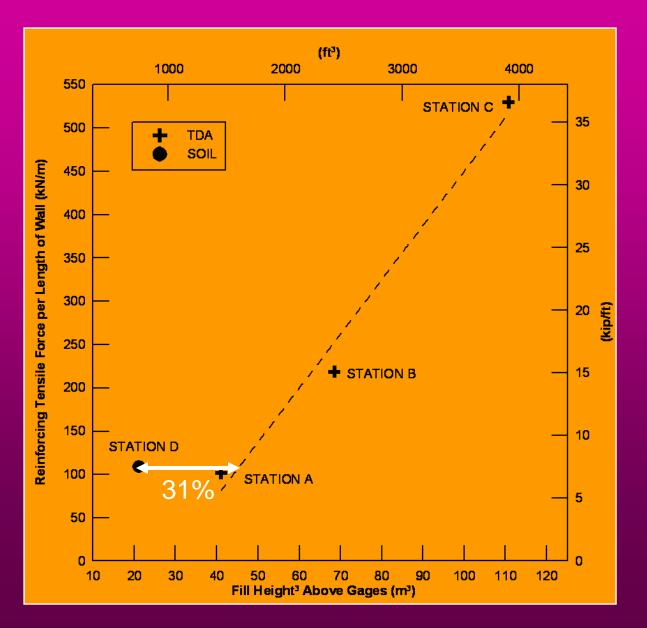
Development of force in tensile reinforcement



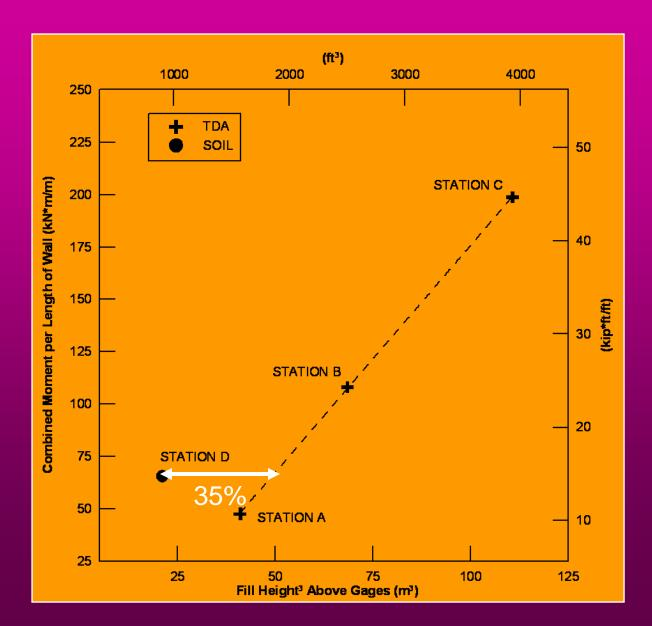
Scaling for wall height

- Resultant force = $0.5K\gamma H^2$
- Moment $\operatorname{arm} = (1/3)H$
- Overturning moment = $(1/6) \gamma H^3$
- Tensile force and moment in wall stem scales as function of H³

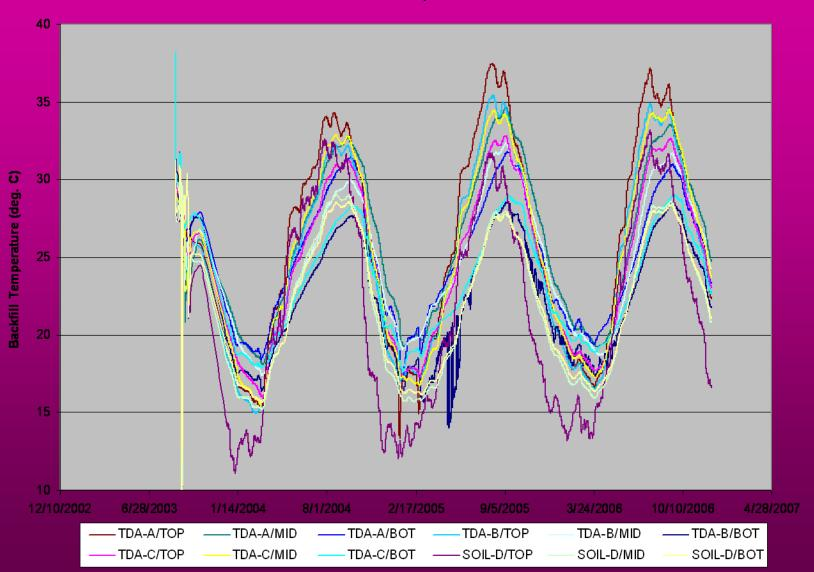
Force in tensile reinforcement



Moment in wall stem



Backfill Temperature vs. Date



Wall 207 Riverside, California

- Four instrumented sections
 - Section A (control) 24 ft high
 - Section B (TDA) 23 ft high
 - Section C (TDA) 13 ft high
 - Section D (Control) 13 ft high

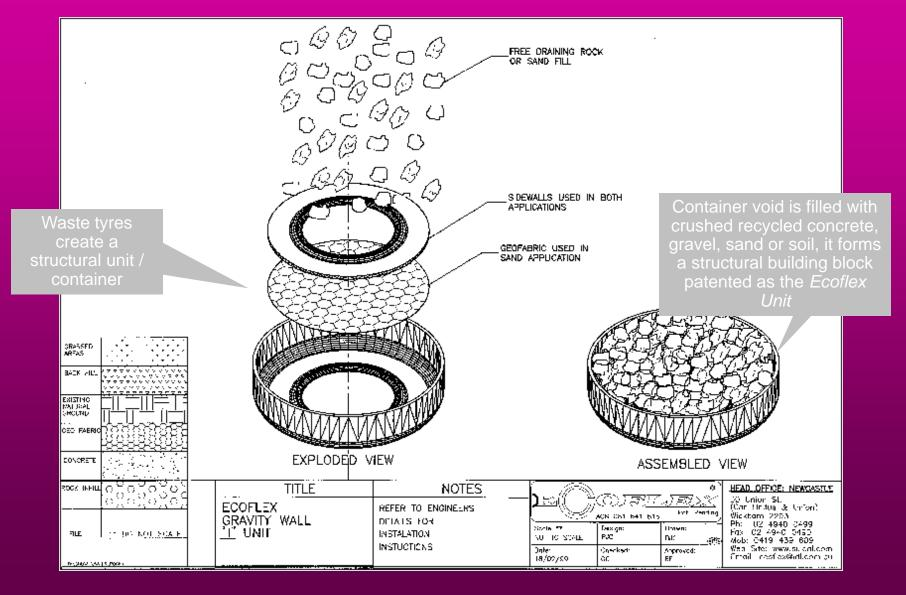
Recommendations based on five wall projects

- Recommendations apply to the following conditions:
 - Cast in place concrete cantilever retaining walls
 - Wall heights: 13 to 24 ft
 - Soil cover thickness: 2 to 6 ft
 - Single TDA layer up to 10 ft thick

Recommendations based on five wall projects

- In-place unit weight of TDA = 50 pcf
- Use earth pressure coefficient of 0.3
- Use equivalent fluid pressure of 15 pcf
- For typical wall 24% reduction in tensile steel

Ecoflex System



Epave System



Ecopave System




Epave System



Ecowall Systems



Ecowall System



E-rosion Systems



TDA FOR LANDFILL CONSTUCTION

Why use TDA for landfill construction?

- High permeability
- Cost savings
- Recycling (> 90,000 tires/acre)

Where can you use TDA in a landfill?

- Leachate collection system
- Protection layer
- Gas collection trenches
- Leachate recirculation trenches
- Cover system
- Gas collection layer

Use of TDA in Leachate Collection System





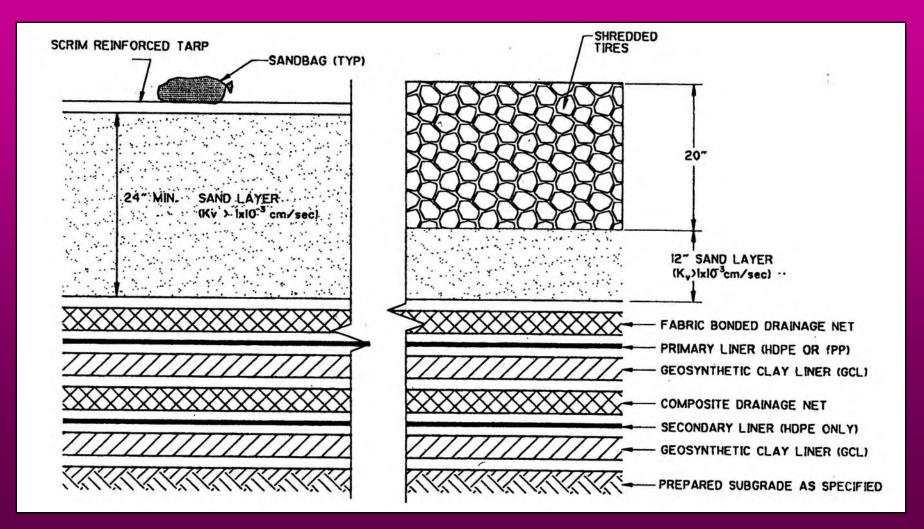
Key players: Pasquale S. Canzano, P.E. **Delaware Solid Waste Authority** John J. Wood, P.E. **Camp Dresser and McKee** Joseph R. Matteo Magnus Environmental Corp. Dana N. Humphrey, P.E. University of Maine

TDA in the leachate collection layer

Use TDA in drainage layer
 Drainage is important!

- Need to maintain a permeability similar to sand
- Used more than 1 million tires

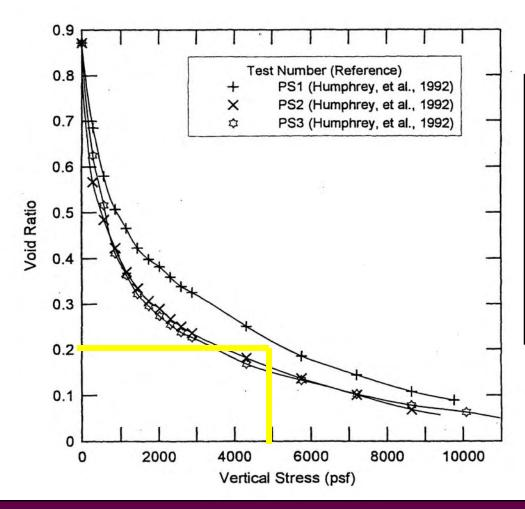
Replace of a portion of the sand in the leachate collection layer





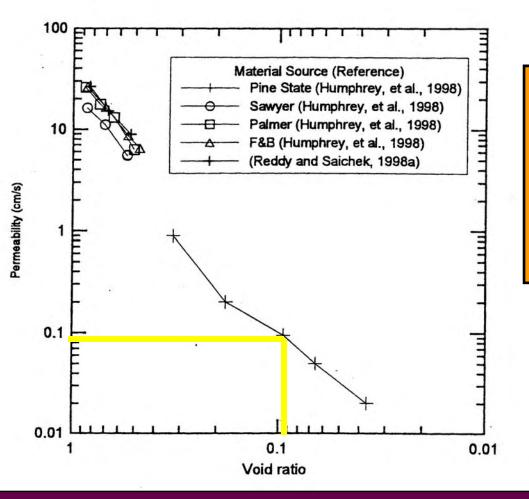


Effect of vertical stress on void ratio



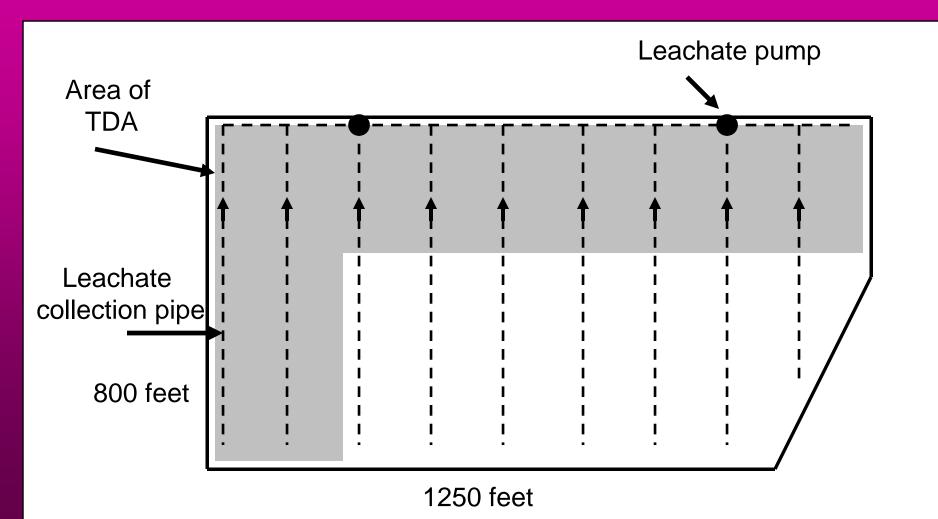
Void ratio of 0.2 limits vertical stress to 5,000 psf or about 67 feet of solid waste

Relationship between permeability and void ratio



Material with a void ratio of 0.2 has a permeability of 1x1⁻¹ cm/sec

Use of TDA




Results of bid process

Contractor	Sand		Tire Shreds	
	(\$/cy)		(\$/cy)	
A	\$	8.33	\$	7.88
В	\$	11.25	\$	12.75
С	\$	11.60	\$	20.93
D	\$	11.25	\$	12.75
E	\$	9.00	\$	10.50
F	\$	18.00	\$	54.00
G	\$	15.00	\$	12.00
Average	\$	12.06	\$	18.69

Results of bid process excluding one contractor

Contractor	Sand		Tire Shreds	
	(\$/cy)		(\$/cy)	
A	\$	8.33	\$	7.88
В	\$	11.25	\$	12.75
С	\$	11.60	\$	20.93
D	\$	11.25	\$	12.75
E	\$	9.00	\$	10.50
	¢	19.00	¢	51.00
G	\$	15.00	\$	12.00
Average	\$	11.07	\$	12.80

Landfill Gas Collection **Trenches, Replace Gravel**

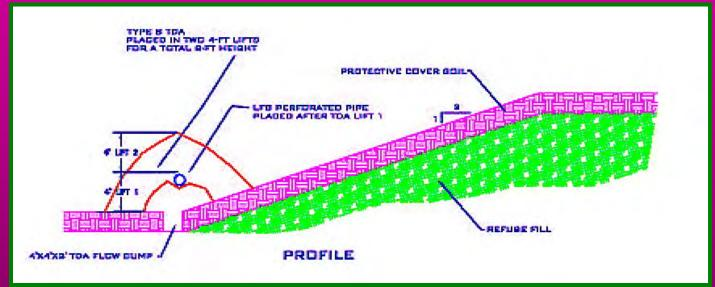


w/Type A TDA

- **Type A for Gravel Replacement** •
- **Oversize Auger for Vertical** • Wells
- Geotextile separator between **TDA and Soil or Fine Material**



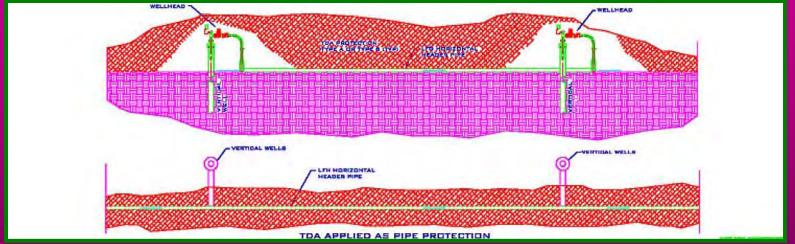
Gas Collection System, Trench-less, Type B TDA



- High Permeability
- Cost savings
- Recycling (100 Tires = 1.5 cy)



Gas Collection System, Pipe Protection, Type B TDA



- Header Pipe Protection
- Cost savings
- Recycling (100 Tires = 1.5 cy)



Gas Collection System, Pipe Protection, Type B TDA





Conclusions

- TDA has properties that engineers need
- TDA is cost effective
- Small projects use large number of tires
- Specifications and guidelines available
- Negligible environmental effects

